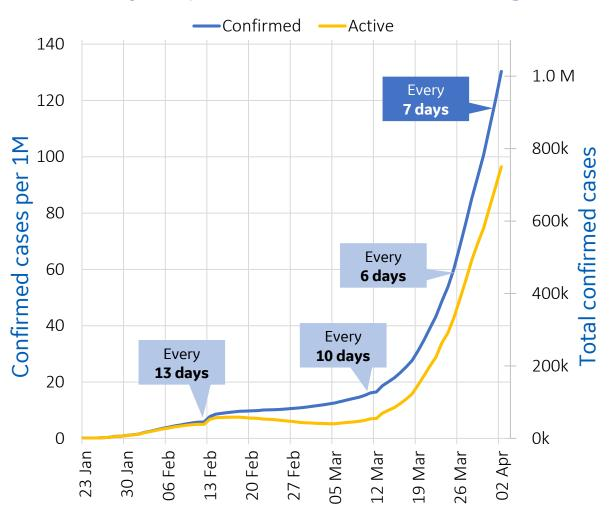
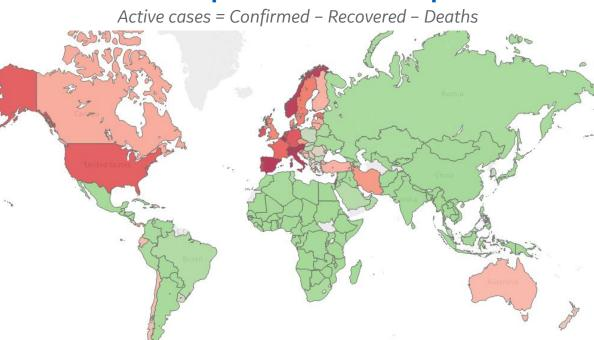
### **Global Confirmed & Active Cases**



#### How quickly are confirmed cases doubling?



#### **Global Snapshot: Active Cases per 1M**



Per 1M:	Today	% Change
Active Cases	82	+ 10 %
Confirmed Cases	10 new	+ 10 %
Deaths	0.6 new	+ 12 %
Recovered	11 new	+ 8%



# **Global Summary**



#### **Confirmed Case Volume**

		New Today			9	Summar	y
Country	Active Cases	Confirmed	Deaths	Recovered	Total Confirmed	Total Deaths	Total Recovered
US	228,526	30,081	1,169	527	243,453	5,926	9,001
Italy	83,049	4,668	760	1,431	115,242	13,915	18,278
Spain	74,974	7,947	961	4,096	112,065	10,348	26,743
Germany	61,247	6,922	187	3,740	84,794	1,107	22,440
France	41,983	2,180	1,355	1,495	59,929	5,398	12,548
UK	31,055	4,308	569	13	34,173	2,926	192
Iran	30,597	2,875	124	1,238	50,468	3,160	16,711
Turkey	17,364	2,456	79	82	18,135	356	415
Switzerland	14,278	1,059	48	1,046	18,827	536	4,013
Netherlands	13,187	1,092	166	0	14,788	1,341	260
Belgium	11,842	1,384	183	363	15,348	1,011	2,495
Canada	9,410	1,724	30	411	11,284	139	1,735
South Korea	3,979	89	4	261	9,976	169	5,828
China	2,545	71	6	160	82,432	3,322	76,565
Other	125,875	13,696	533	2,223	142,243	3,329	13,039

#### **Confirmed Cases per 1M**

		New Today		S	Summar	у	
Country	Active Cases	Confirmed	Deaths	Recovered	Total Confirmed	Total Deaths	Total Recovered
Switzerland	1,650	122	6	121	2,175	62	464
Spain	1,604	170	21	88	2,397	221	572
Italy	1,374	77	13	24	1,906	230	302
Belgium	1,022	119	16	31	1,324	87	215
Netherlands	770	64	10	0	863	78	15
Germany	731	83	2	45	1,012	13	268
US	690	91	4	2	736	18	27
France	643	33	21	23	918	83	192
UK	457	63	8	0	503	43	3
Iran	364	34	1	15	601	38	199
Canada	249	46	1	11	299	4	46
Turkey	206	29	1	1	215	4	5
South Korea	78	2	0	5	195	3	114
China	2	0	0	0	57	2	53
Other	24	3	0	0	27	1	2

Globally, confirmed cases have surpassed 1M

Switzerland had highest proportion of active cases for last 16 consecutive days

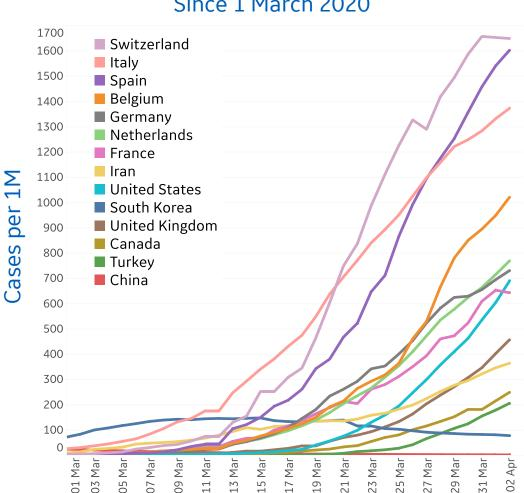


### **Trends in Active Cases**



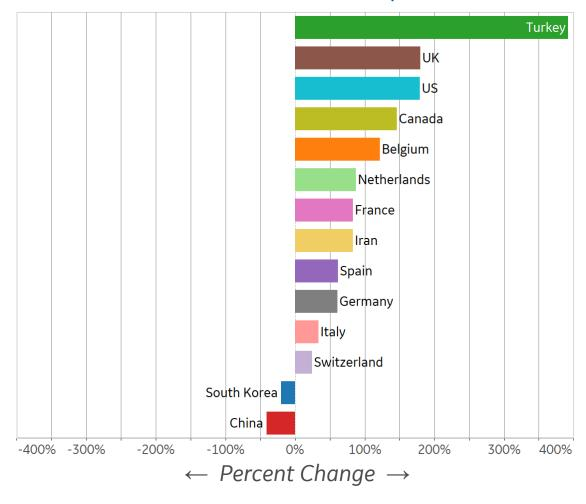
#### **Active Cases by Country**

Since 1 March 2020



#### **Percent Change in Active Cases**

Over Previous 7 Days

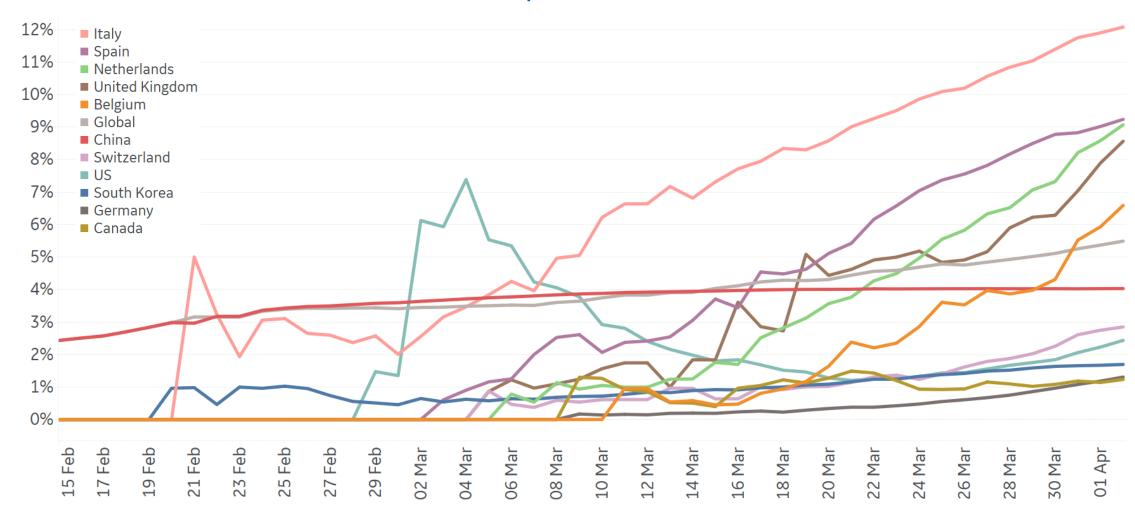




# **Fatality Rate over time by Country**



#### **Deaths / Confirmed Cases**

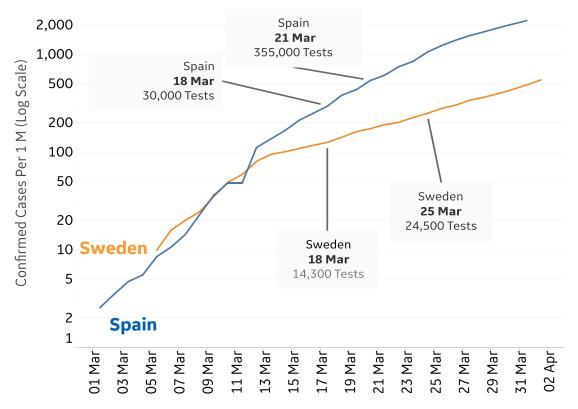


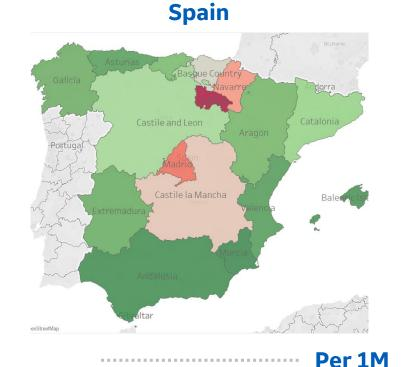


## Feature: Spain vs. Sweden

- 25 Mar 2 Apr: In **Spain**, new cases doubled in approx. 7 days
- 24 Mar 2 Apr: In **Sweden**, new cases doubled in approx. 8 days

#### **Confirmed Cases per 1M, by Country**







1,604	Active Cases	511
<b>7,953</b> 7% positive)	Tests	<b>2,444</b> (10% positive

221 Deaths 30

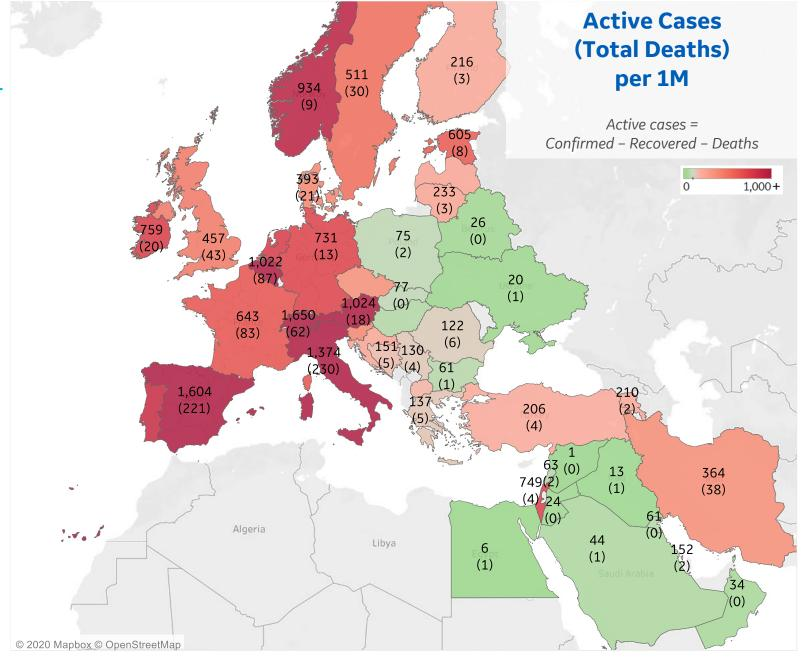


# **Europe & Middle East**

#### Per 1M in Region

	Today	Change
Active Cases	447	+ 5%
Confirmed Cases	41 new	+ 7%
Deaths	5 new	+ 13%
Recovered	15 new	+ 16%

Switzerland	1,650
Spain	1,604
Italy	1,374
Austria	1,024
Belgium	1,022
Norway	934
Portugal	859
Netherlands	770
Ireland	759
Israel	749





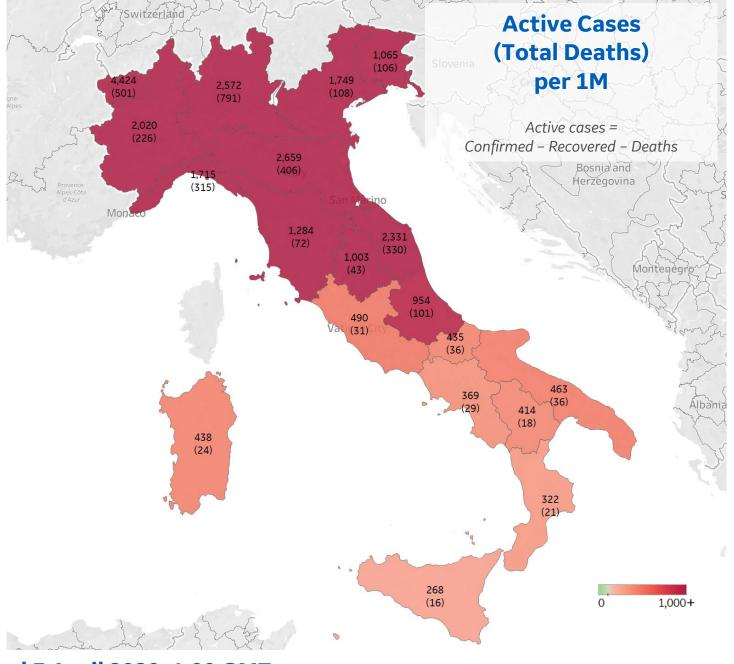
# Italy

#### **Per 1M in Region**

	Today	Change
Active Cases	1,374	+ 3%
Confirmed Cases	77 new	+ 4%
Deaths	13 new	+ 6%
Recovered	24 new	+ 8%

Emilia-Romagna	2,659
Lombardia	2,572
Marche	2,331
Piemonte	2,020
Veneto	1,749
Liguria	1,715

<sup>\*</sup> Excludes regions with population < 1M



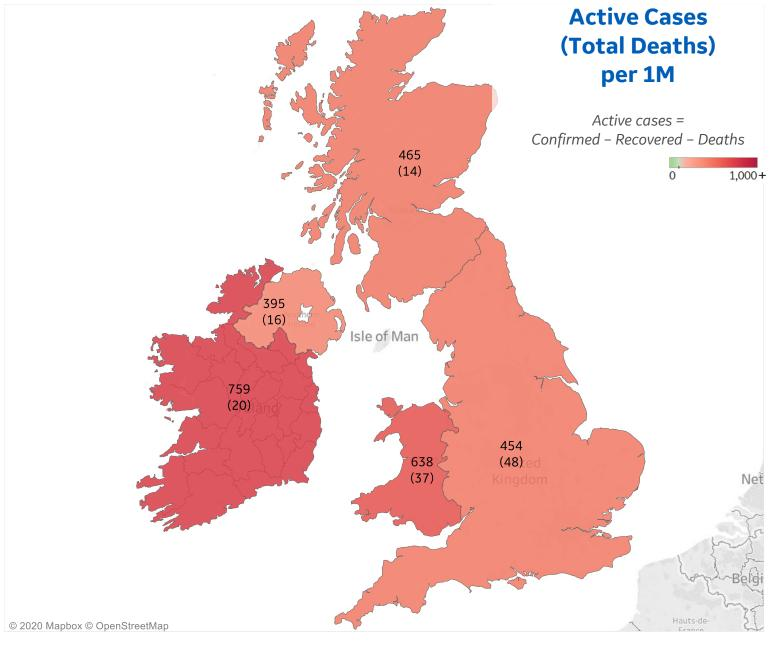


### **UK & Ireland**

#### **Per 1M in Region**

	Today	Change
Active Cases	478	+ 13%
Confirmed Cases	65 new	+ 14%
Deaths	8 new	+ 24%
Recovered	0.2 new	+ 7%

Ireland	759
Wales	638
Scotland	465
England	454
Northern Ireland	395



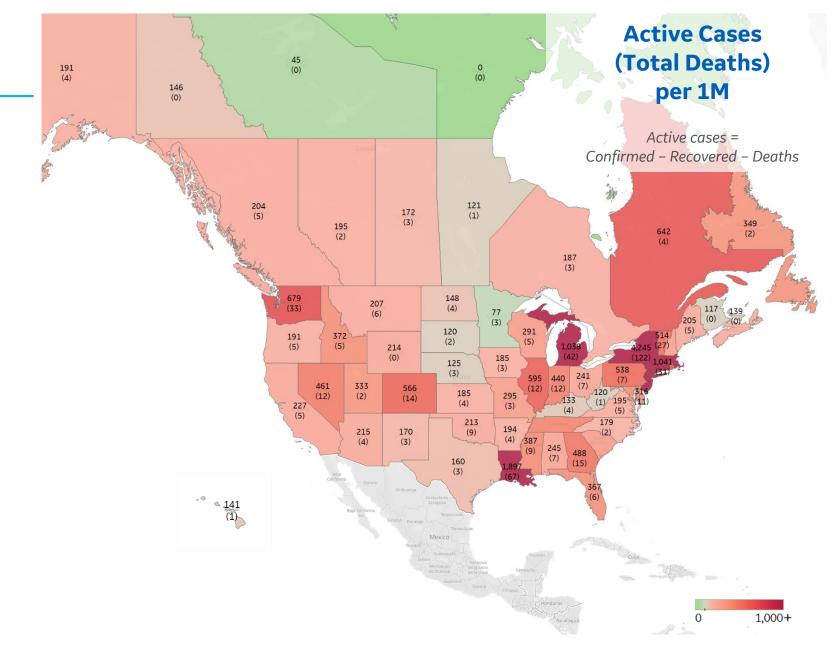


### **US & Canada**

#### **Per 1M in Region**

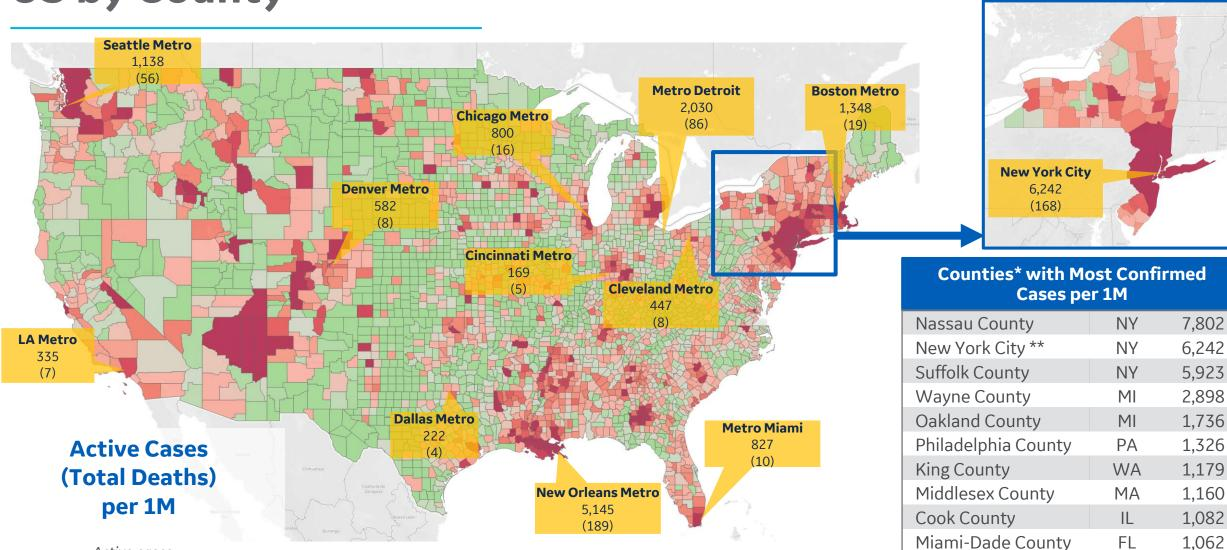
	Today	Change
Active Cases	653	+ 14%
Confirmed Cases	87 new	+ 14%
Deaths	3 new	+ 25%
Recovered	2 new	+ 6%

New York	4,245
New Jersey	2,821
Louisiana	1,897
Massachusetts	1,277
Connecticut	1,041
Michigan	1,038
Washington	679
DC	663
Rhode Island	609





# **US by County**



Active cases =

Confirmed - Recovered - Deaths

1,000 +

1,062

**GE** Healthcare

<sup>\*</sup> Includes counties with at least 1M population and at least 800 confirmed cases

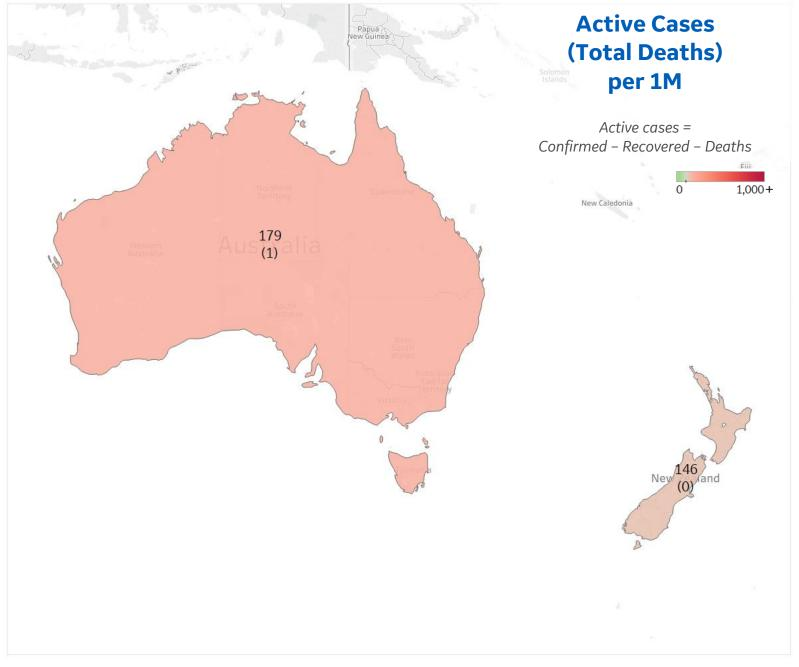
<sup>\*\*</sup> New York City counties aggregated into one reporting area

## Oceania

#### **Per 1M in Region**

	Today	Change
Active Cases	174	+ 5%
Confirmed Cases	11 new	+ 6%
Deaths	0.13 new	+ 19%
Recovered	4 new	+ 21%

Australia	179
New Zealand	146

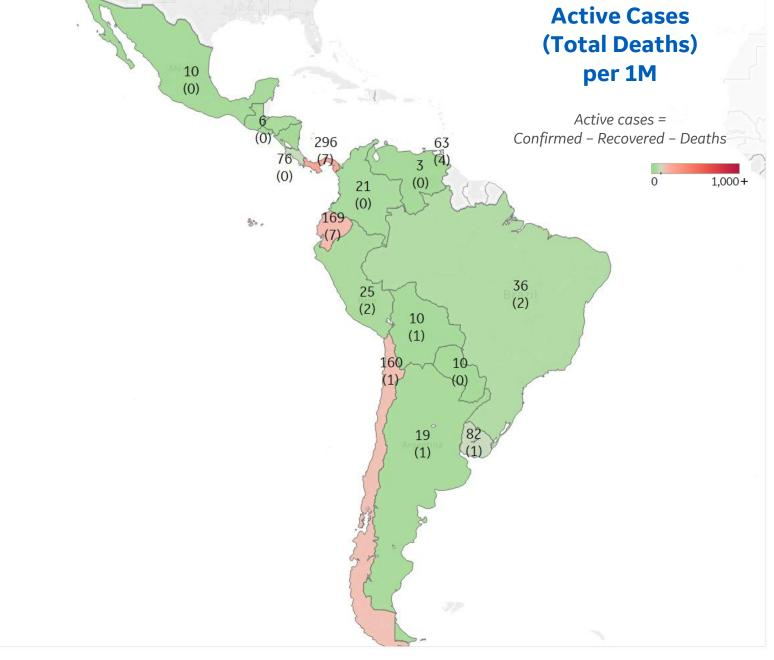


## **Latin & South America**

#### **Per 1M in Region**

	Today	Change
Active Cases	33	+ 12%
Confirmed Cases	4 new	+ 14%
Deaths	0.3 new	+ 30%
Recovered	0.5 new	+ 24%

Panama	296
Ecuador	169
Chile	160
Uruguay	82
Costa Rica	76
Trinidad and Tobago	63
Brazil	36
Peru	25
Colombia	21
Argentina	19



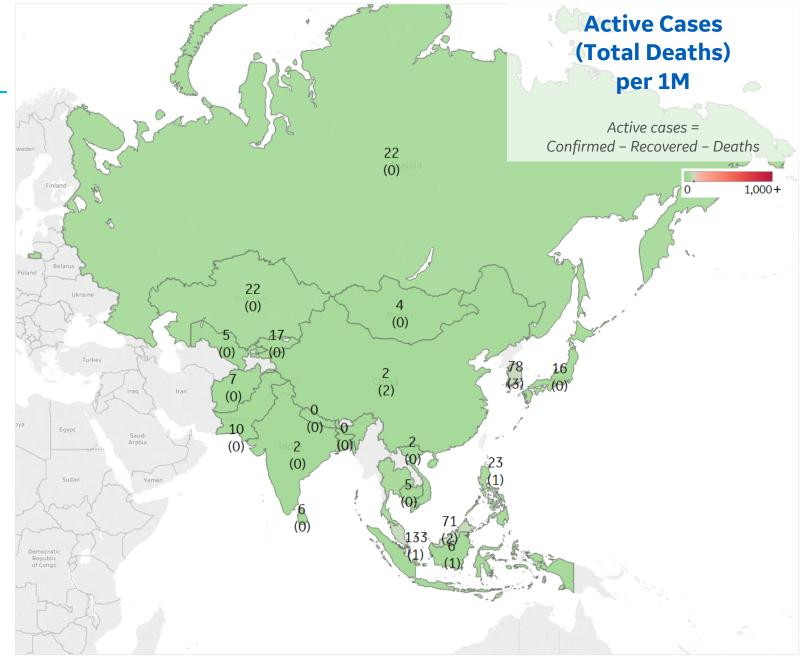


## Asia

#### **Per 1M in Region**

	Today	Change
Active Cases	5	+ 15%
Confirmed Cases	1 new	+ 3%
Deaths	0.02 new	+ 2%
Recovered	0.1 new	+ 1%

Singapore	133
South Korea	78
Malaysia	71
Philippines	23
Russia	22
Kazakhstan	22
Thailand	19
Kyrgyzstan	17
Japan	16
Pakistan	10



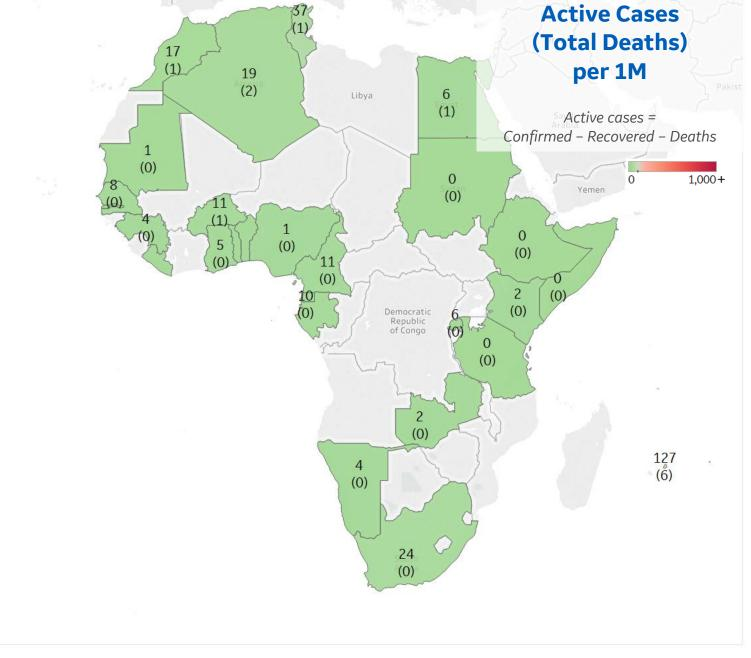


## **Africa**

#### **Per 1M in Region**

	Today	Change
Active Cases	6	+ 9%
Confirmed Cases	1 new	+ 10%
Deaths	0.05 new	+ 25%
Recovered	0.05 new	+ 12%

Mauritius	127
Tunisia	37
South Africa	24
Algeria	19
Morocco	17
Cameroon	11
Burkina Faso	11
<b>Equatorial Guinea</b>	10
Gabon	9
Senegal	8





### **Sources**



**Johns Hopkins Coronavirus Resource Center:** 

https://coronavirus.jhu.edu/map.html

**WHO Situation Reports:** 

https://www.who.int/emergencies/diseases/novel-coronavirus-2019/situation-reports

**Worldometer Coronavirus Reporting:** 

https://www.worldometers.info/coronavirus/

**Public Health England:** 

https://www.gov.uk/government/publications/covid-19-track-coronavirus-cases

**CTV News:** 

https://www.ctvnews.ca/health/coronavirus/tracking-every-case-of-covid-19-in-canada-1.4852102

US Department of Homeland Security, Homeland Infrastructure Foundation-Level Data:

https://hifld-geoplatform.opendata.arcgis.com/datasets/hospitals

**City of New York, NYC Health:** 

https://www1.nyc.gov/site/doh/covid/covid-19-data.page

**Chicago Coronavirus Latest Data:** 

https://www.chicago.gov/city/en/sites/covid-19/home/latest-data.html

**National Health Commission of the PRC:** 

http://www.nhc.gov.cn/xcs/yqtb/202003/bf66696029ba420098164607240074f8.shtml

**County of Los Angeles Public Health:** 

http://publichealth.lacounty.gov/media/Coronavirus/

**Italian Ministry of Health:** 

http://www.salute.gov.it/portale/nuovocoronavirus/dettaglioContenutiNuovoCoronavirus.jsp?lingua=italiano&id=5351&area=nuovoCoronavirus&menu=vuoto

Korea Centers for Disease Control and Prevention https://www.cdc.go.kr/board/board.es?mid=&bid=0030

**Statista Coronavirus Reporting:** 

https://www.statista.com/statistics/1099389/coronavirus-deaths-by-region-in-italy/

**Dartmouth Atlas:** 

https://www.dartmouthatlas.org/data/

The COVID Tracking Project:

https://covidtracking.com/data/

**New York Times - Coronavirus Data in the United States:** 

https://github.com/nytimes/covid-19-data

**General Secretariat for Health, Spain:** 

https://www.mscbs.gob.es/profesionales/saludPublica/ccayes/alertasActual/nCov-

China/home.htm

**Public Health Agency of Sweden:** 

https://www.folkhalsomyndigheten.se/the-public-health-agency-of-sweden/

