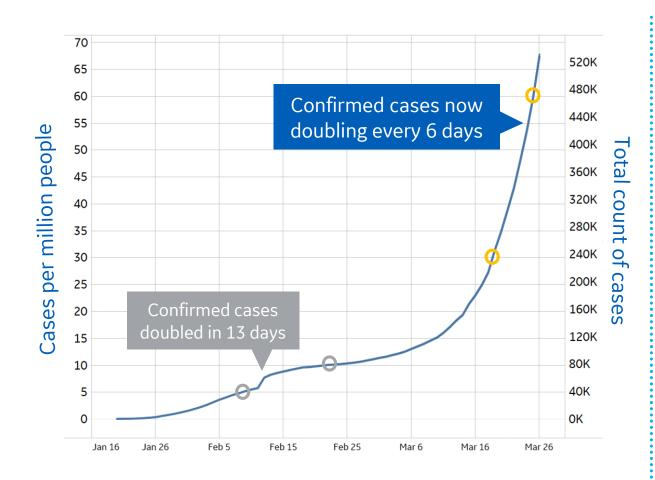
# **Global Confirmed and Active Cases**

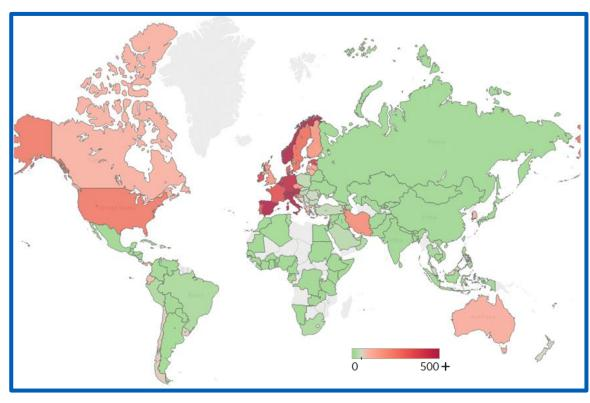
# **Updated March 26, 2020 6pm ET**







### **Global Snapshot: <u>Active</u> Cases Per Million Population**



Active cases = Total confirmed - Total recovered - Total deaths



# **Global Summary**

# **Updated March 26, 2020 6pm ET**





### **Case Counts**

Country	New Cases Today	New Deaths	New Recoveries	Active Cases	Total Cases	Total Deaths	Total Recoveries
USA	14,336	155	1,471	79,501	82,547	913	1,864
Spain	8,271	718	1,648	46,406	57,786	3,647	7,015
Germany	6,323	56	2,126	37,711	43,646	206	5,673
Italy	6,203	712	999	62,013	80,589	7,503	10,361
France	3,922	365	1,048	22,511	29,155	1,331	4,948
Iran	2,389	157	832	16,715	29,406	2,077	10,457
UK	2,129	115	0	10,945	11,658	465	135
Netherlands	1,019	78	0	6,994	7,431	356	3
Switzerland	914	38	0	11,489	11,811	153	131
Canada	501	3	14	3,672	3,910	30	199
South Korea	104	5	414	4,966	9,241	126	4,144
China	0	0	401	3,947	81,285	3,287	74,051
All Other	10,689	253	577	73,691	79,370	1,054	4,356

**USA** surpassed China for the highest number of total confirmed cases, and continues reporting the most new confirmed cases.

# **Cases Per Million Population**

Country	New Cases Today	New Deaths	New Recoveries	Active Cases	Total Cases	Total Deaths	Total Recoveries
Spain	177	93	35	993	1,236	93	150
Switzerland	106	22	0	1,327	1,365	22	15
Italy	103	136	17	1,026	1,333	136	171
Germany	76	3	25	451	521	3	68
France	60	26	16	345	447	26	76
Netherlands	60	25	0	409	434	25	0
USA	44	4	5	243	249	4	6
UK	32	9	0	163	172	9	2
Iran	28	27	10	199	350	27	124
Canada	13	1	0	96	104	1	5
South Korea	2	3	8	97	180	3	81
China	0	2	0	3	56	2	51
All Other	2	0	0	13	14	0	1

**Spain** continues to report the highest number of new cases as a percentage of the country's population.

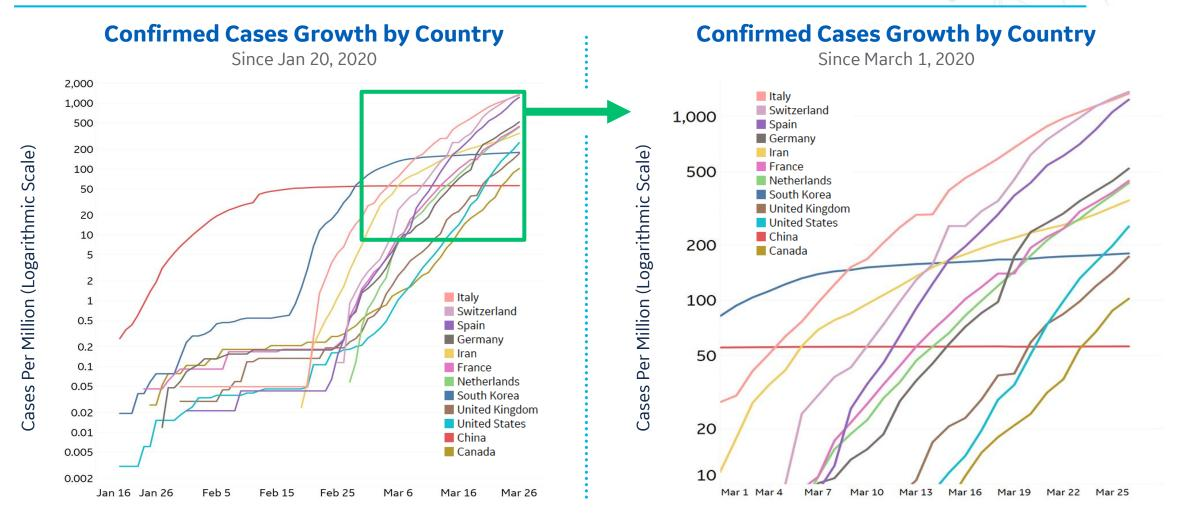


# **Growth in Confirmed Cases**

Updated March 26, 2020 6pm ET









# **Cases Per Million Population**

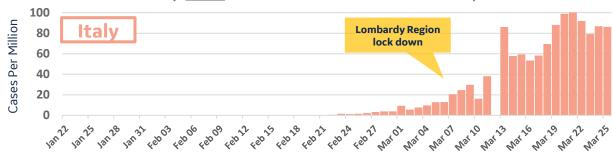
**Updated March 26, 2020 6pm ET** 

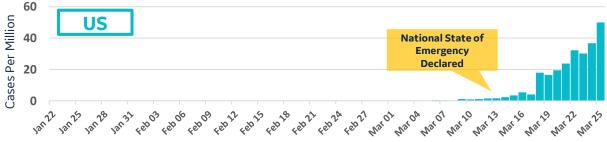


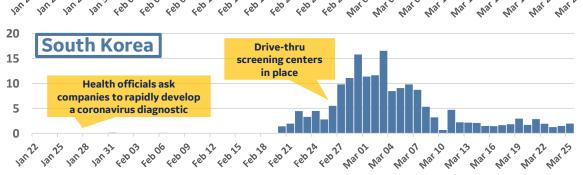


### Case Studies: Italy, US, South Korea

Daily **New** Confirmed Cases Per Million Population

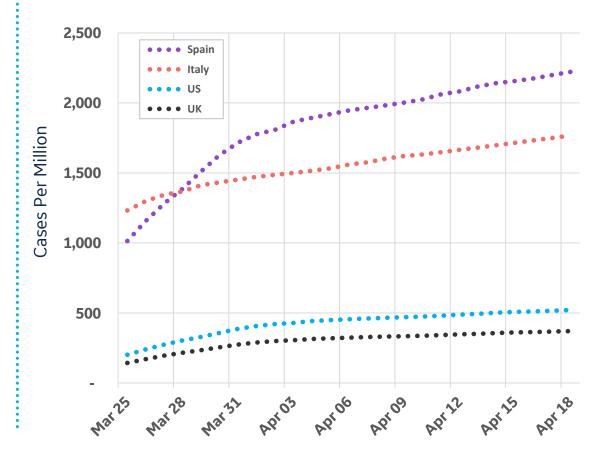






### **Possible Trends in Total Confirmed Cases**

if other countries follow the South Korean trend





Cases Per Million

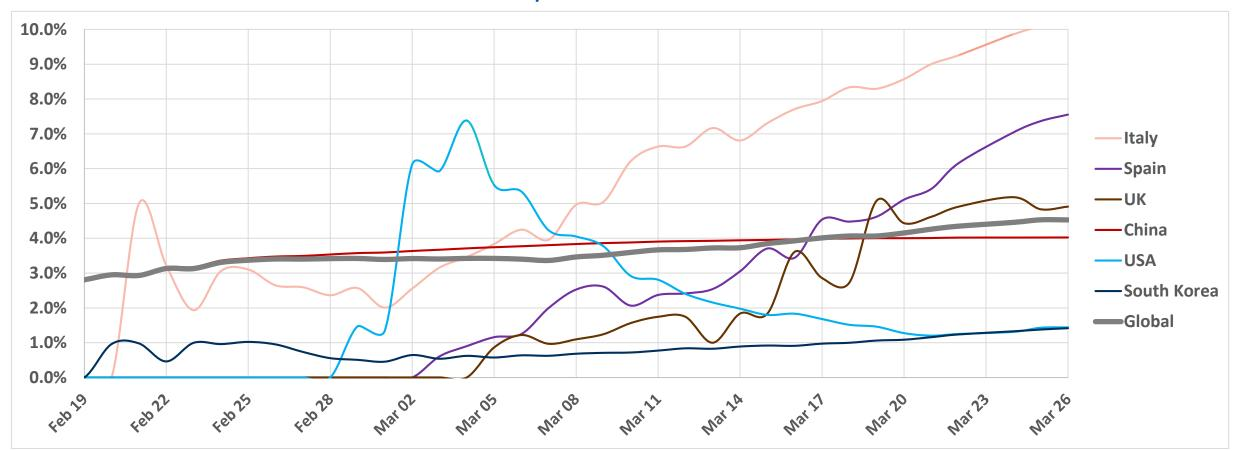
# **Fatality Rate Over Time by Country**

**Updated March 26, 2020 6pm ET** 





## **Deaths / Confirmed Cases**

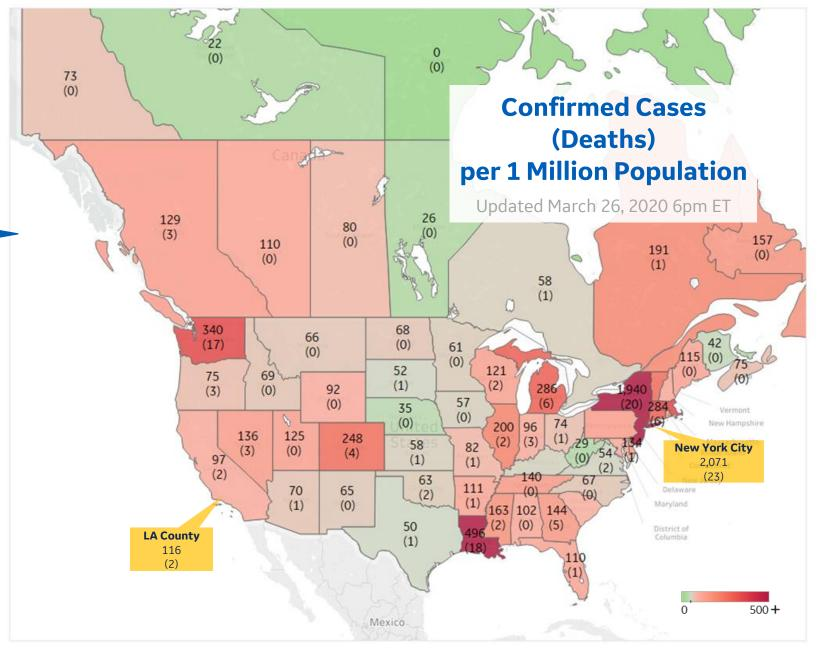




# **US & Canada**

# Areas with Most Confirmed Cases Per Million

1,940
774
496
351
340
327
286
284
253
248

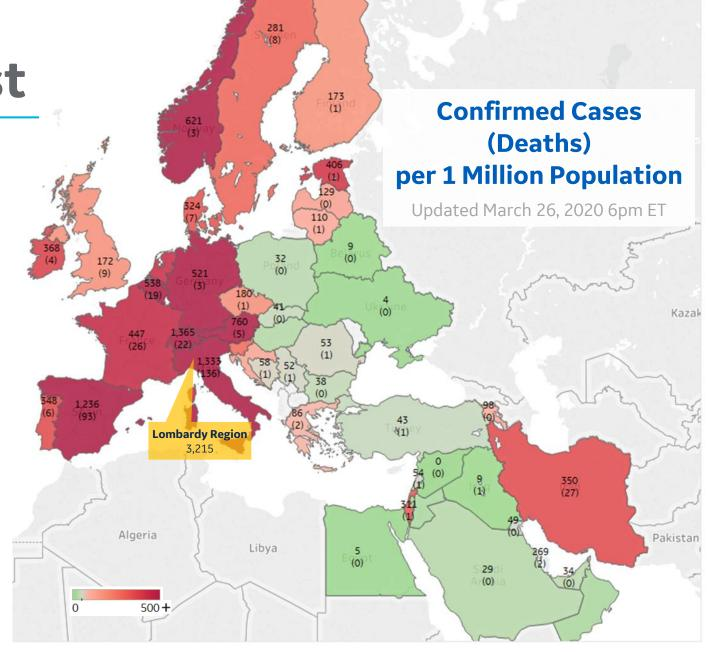




**Europe & Middle East** 

Countries with onfirmed Cases P	
Switzerland	1,365
Italy	1,333
Spain	1,236
Austria	760
Norway	621
Belgium	538
Germany	521
France	447
Netherlands	434
Estonia	406
Iran	350
Denmark	324

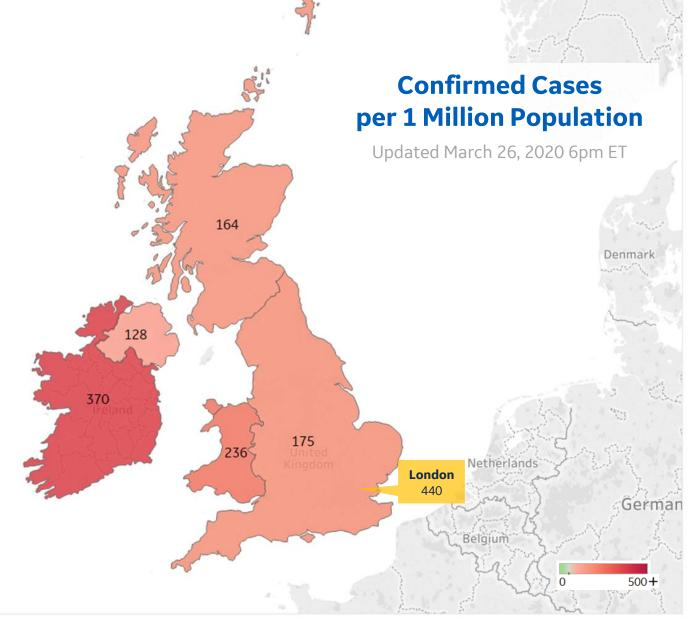
<sup>\*</sup> Excludes countries with population < 1 million





# **UK & Ireland**

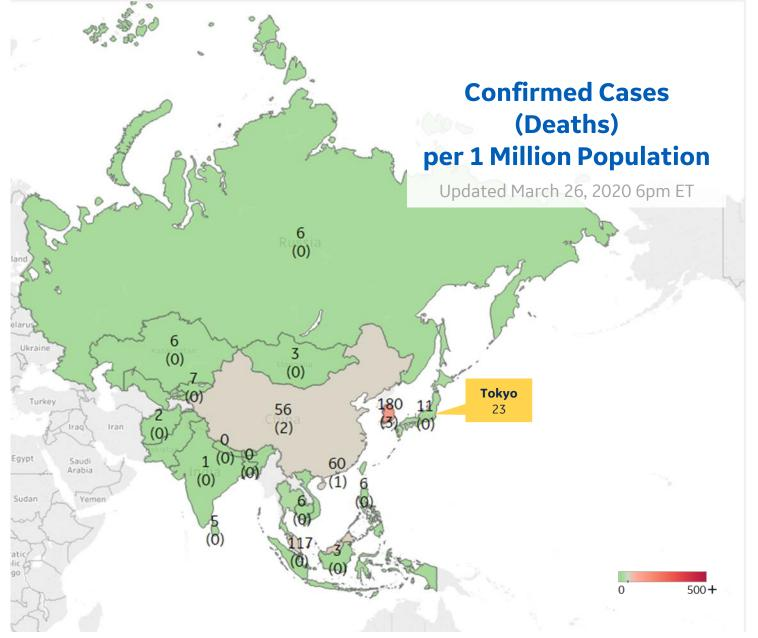
# Ireland 370 Wales 236 England 175 Scotland 164 Northern Ireland 128





# Asia

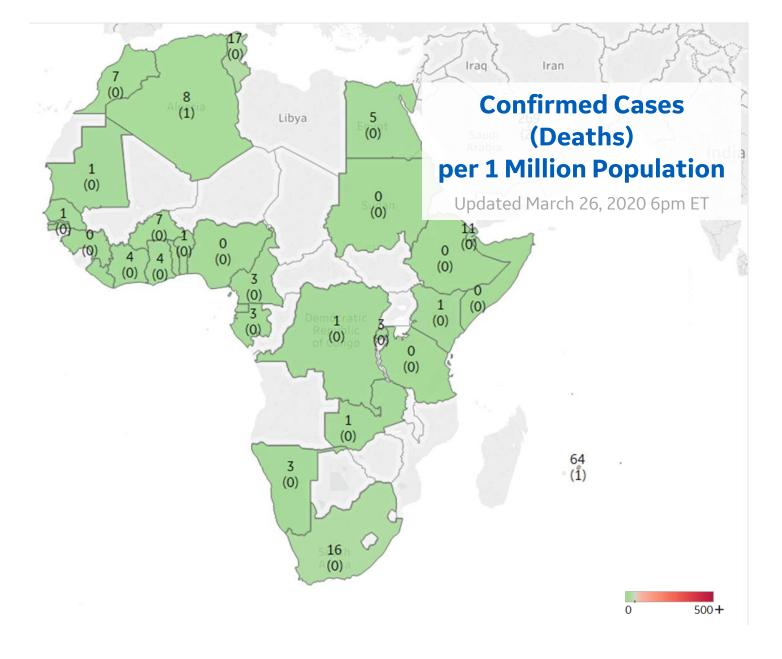
# South Korea 180 Singapore 117 Malaysia 63 Hong Kong 60 China 56 Thailand 15 Japan 11





# **Africa**

### **Confirmed Cases by Country** Mauritius 64 17 Tunisia 16 South Africa 11 Djibouti **Equatorial Guinea** 9 Algeria Burkina Faso Morocco 6 Senegal





Egypt





## **WHO Situation Reports:**

https://www.who.int/emergencies/diseases/novel-coronavirus-2019/situation-reports

# **Johns Hopkins Coronavirus Resource Center:**

https://coronavirus.jhu.edu/map.html

# **Worldometer Coronavirus Reporting:**

https://www.worldometers.info/coronavirus/

## **Public Health England:**

https://www.gov.uk/government/publications/covid-19-track-coronavirus-cases

### **CTV News:**

https://www.ctvnews.ca/health/coronavirus/tracking-every-case-of-covid-19-in-canada-1.4852102

**Design Credit:** <u>eSlide.com</u>

