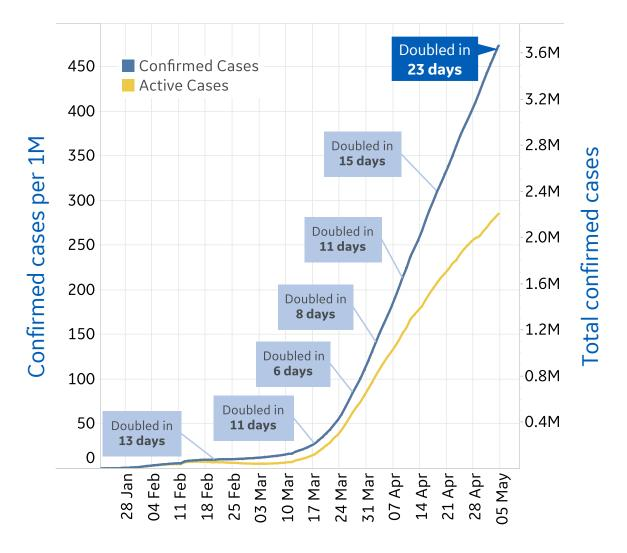


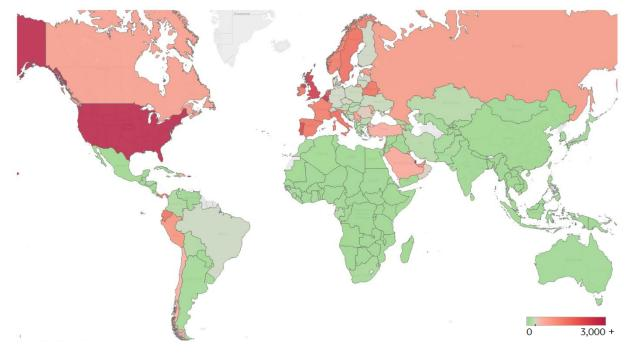
GE Healthcare COMMAND CENTERS

Updated 5 May 2020, 3:30 GMT 1

Trend since 22 Jan



Today per 1M Active cases = Confirmed – Recovered – Deaths



Per 1M:	Today	Change
Active Cases	285	+2%
Confirmed	10 new	+2%
Deaths	1 new	+2%
Recovered	5 new	+3%



Updated 5 May 2020, 3:30 GMT 2

Volume	Volume		Today		Total since 22 Jan		tal since 22 Jan		Per 1M		Per 1M		Today		Tota	since 2	2 Jan
	Active Cases	Confirmed	Deaths	Recovered	Confirmed Cases	Total Deaths	Total Recovered		Active Cases	Confirmed	Deaths	Recovered	Confirmed Cases	Total Deaths	Total Recovered		
US	943,496	23,976	2,142	2,611	1,204,351	71,064	189,791	Qatar	5,278	330	0	40	5,950	4	668		
UK	165,816	4,411	692	16	196,243	29,501	926	Singapore	3,055	108	0	11	3,318	3	260		
Russia	134,054	10,102	95	1,770	155,370	1,451	19,865	US	2,850	72	6	8	3,638	215	573		
Italy	98,467	1,075	236	2,352	213,013	29,315	85,231	Belgium	2,593	21	8	5	4,358	692	1,073		
France	92,308	1,104	333	1,366	170,687	25,537	52,842	UK	2,443	65	10	0	2,891	435	14		
Spain	70,230	1,318	185	2,143	219,329	25,613	123,486	Portugal	2,244	17	1	3	2,521	105	171		
Brazil	59,296	6,835	571	2,406	115,455	7,938	48,221	Netherlands	2,099	19	5	0	2,409	303	8		
Turkey	52,686	1,832	59	5,119	129,491	3,520	73,285	Italy	1,629	18	4	39	3,523	485	1,410		
Netherlands	35,962	318	87	1	41,286	5,185	139	Sweden	1,613	49	8	0	2,299	283	403		
Canada	32,019	1,258	187	976	63,215	4,190	27,006	Belarus	1,532	91	0	54	1,942	11	399		
Belgium	30,052	242	92	63	50,509	8,016	12,441	Ecuador	1,523	0	0	0	1,807	89	195		
Ecuador	26,879	0	0	0	31,881	1,569	3,433	Panama	1,504	76	2	42	1,744	49	191		
Germany	24,914	855	0	2,400	167,007	6,993	135,100	Spain	1,502	28	4	46	4,691	548	2,641		
Saudi Arabia	24,620	1,595	9	955	30,251	200	5,431	Ireland	1,470	43	4	0	4,452	271	2,711		
Portugal	22,885	178	11	31	25,702	1,074	1,743	France	1,414	17	5	21	2,615	391	810		
Singapore	17,873	632	0	62	19,410	18	1,519	UAE	1,202	47	1	19	1,536	15	319		
Sweden	16,288	495	85	0	23,216	2,854	4,074	Russia	919	69	1	12	1,065	10	136		
Qatar	15,206	951	0	114	17,142	12	1,924	Canada	848	33	5	26	1,675	111	716		
Belarus	14,472	861	4	512	18,350	107	3,771	Saudi Arabia	707	46	0	27	869	6	156		
Iran	13,155	1,323	63	1,096	99,970	6,340	80,475	Israel	645	5	0	46	1,882	27	1,209		
UAE	11,893	462	9	187	15,192	146	3,153	Turkey	625	22	1	61	1,535	42	869		
Japan	10,201	175	20	340	15,253	556	4,496	Germany	297	10	0	29	1,993	83	1,612		
Ireland	7,258	211	20	0	21,983	1,339	13,386	Brazil	279	32	3	11	543	37	227		
Panama	6,490	326	10	182	7,523	210	823	Iran	157	16	1	13	1,190	75	958		
Israel	5,586	43	3	401	16,289	238	10,465	Japan	81	1	0	3	121	4	36		
Europe	650,797	13,165	1,869	11,107	1,312,912	142,775	519,340	Europe	1,064	22	3	18	2,148	234	849		
Total World	2,206,620	79,636	5,702	36,108	3,662,691	257,239	1,198,832	Total World	285	10	1	5	473	33	155		

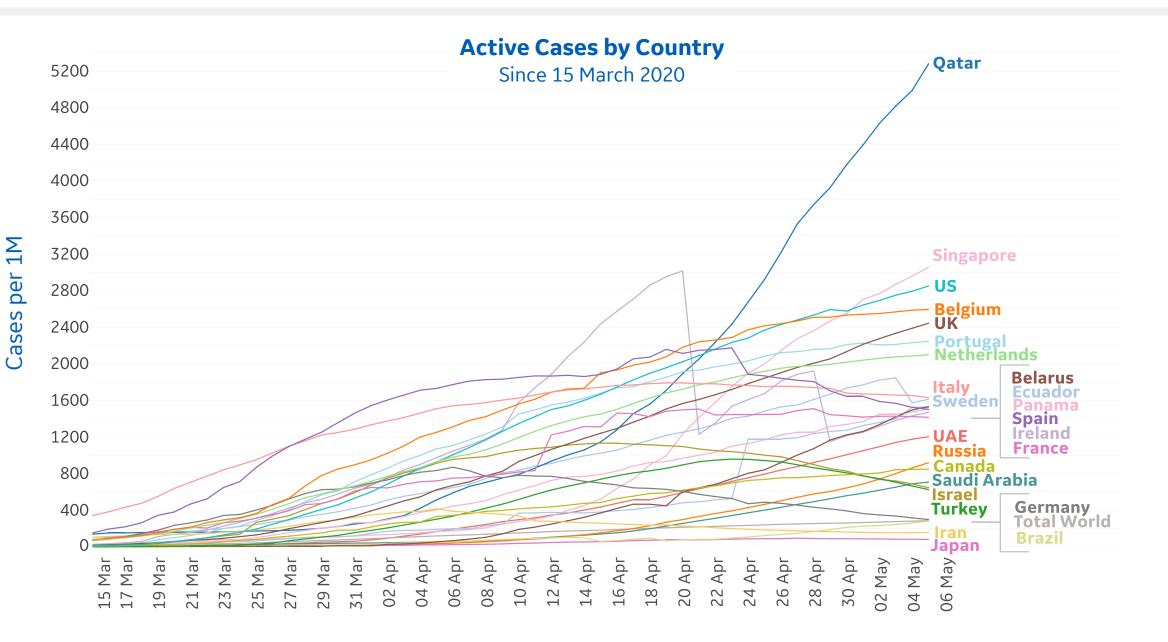
Total deaths in **Europe** account for 56% of reported deaths Worldwide

Global Summary

K°°°7

Reported recoveries in France increased 13% since 29 Apr

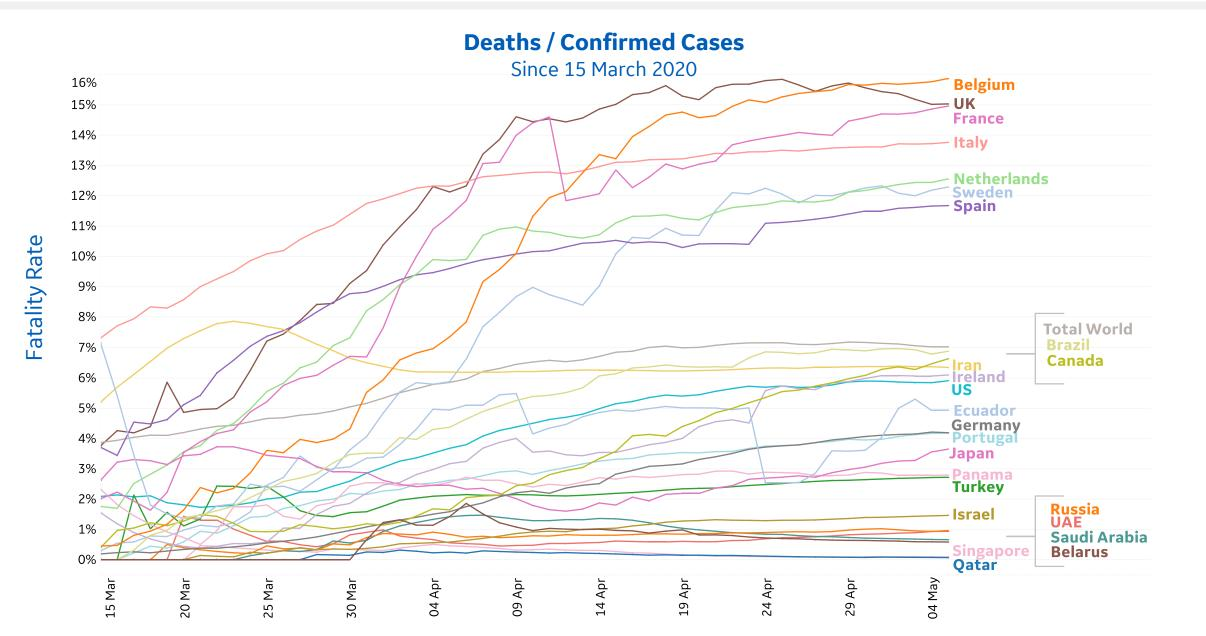






GE Healthcare COMMAND CENTERS

Updated 5 May 2020, 3:30 GMT 4

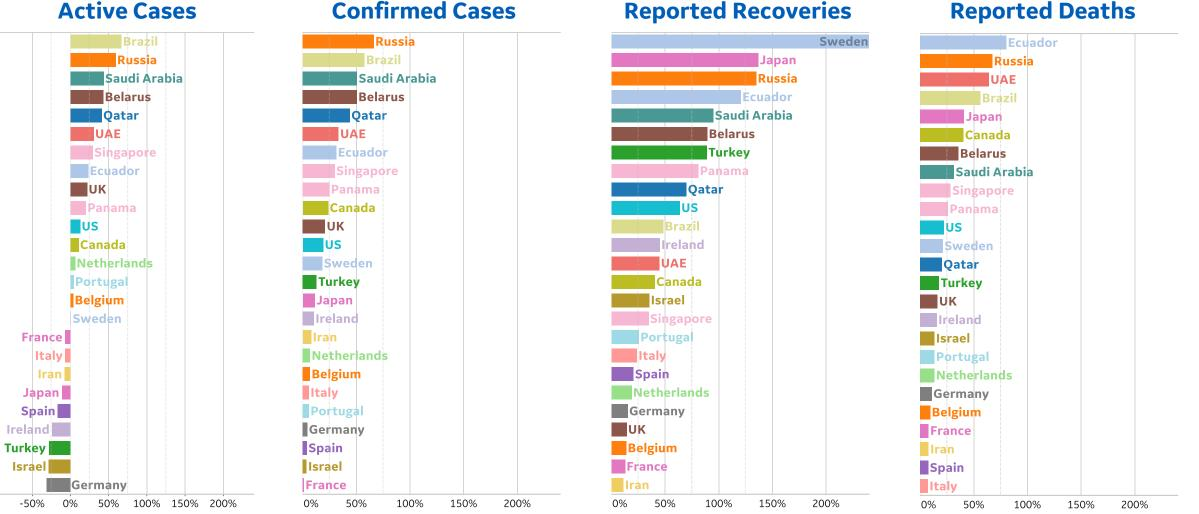


Percent Change in Case Volume by Country

GE Healthcare COMMAND CENTERS

5

Over Previous 7 days



* Recoveries in Sweden increased 300% due to batched reporting



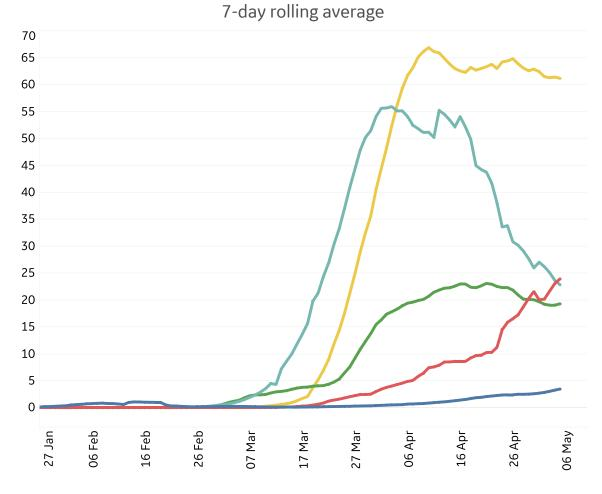


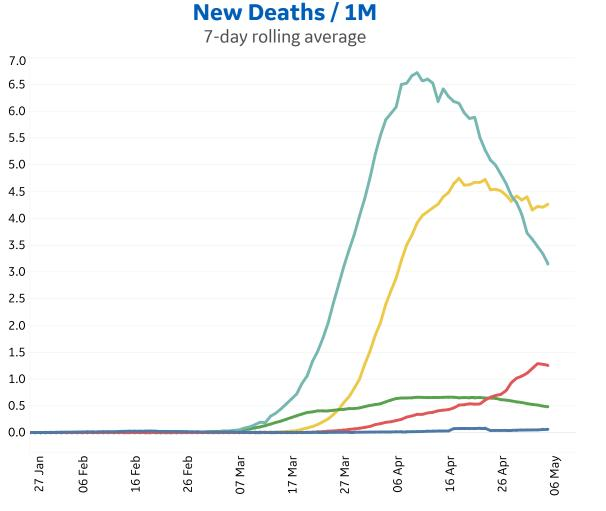
ca Europe

Middle East

Central/South America Asia

New Confirmed Cases / 1M

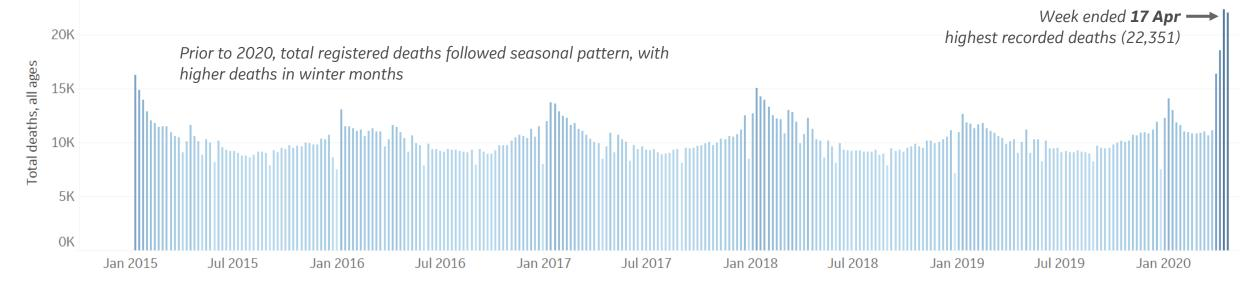








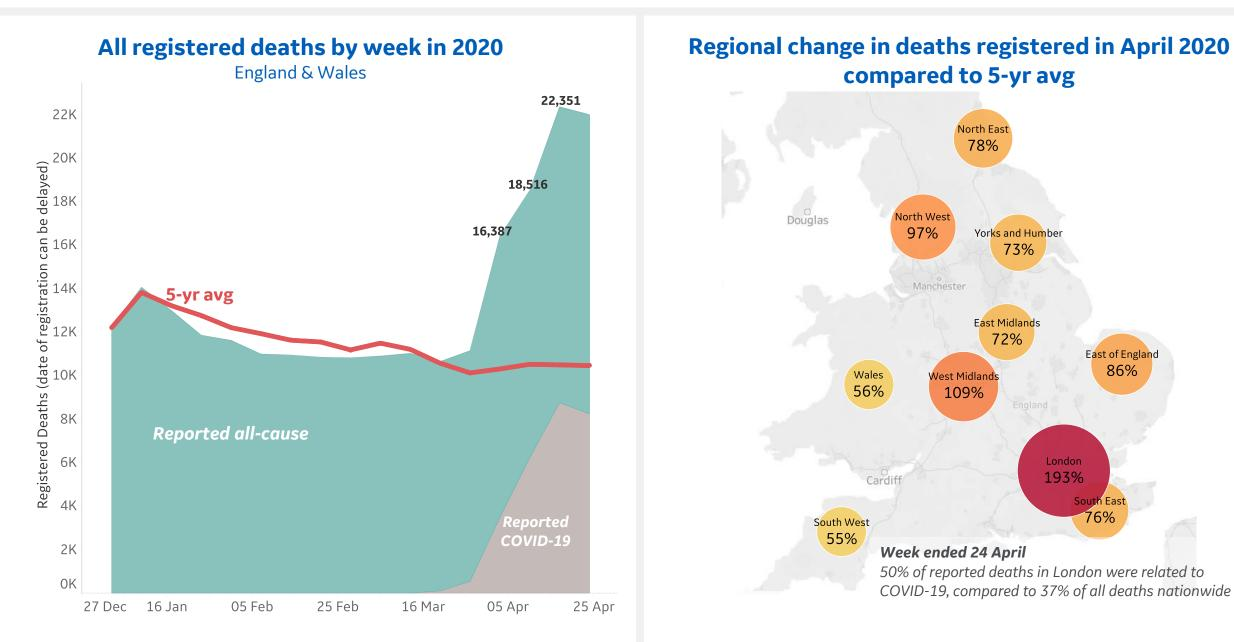
All registered deaths by week in England and Wales (2015 - 2020)



Change in total deaths compared to 5-yr avg by week



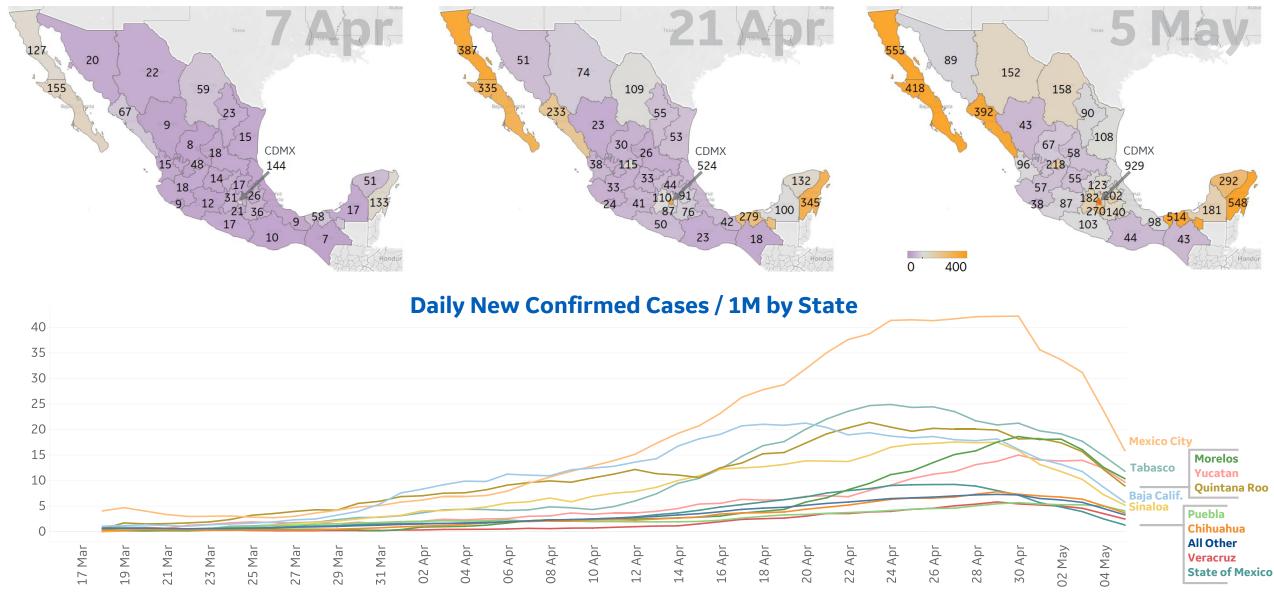




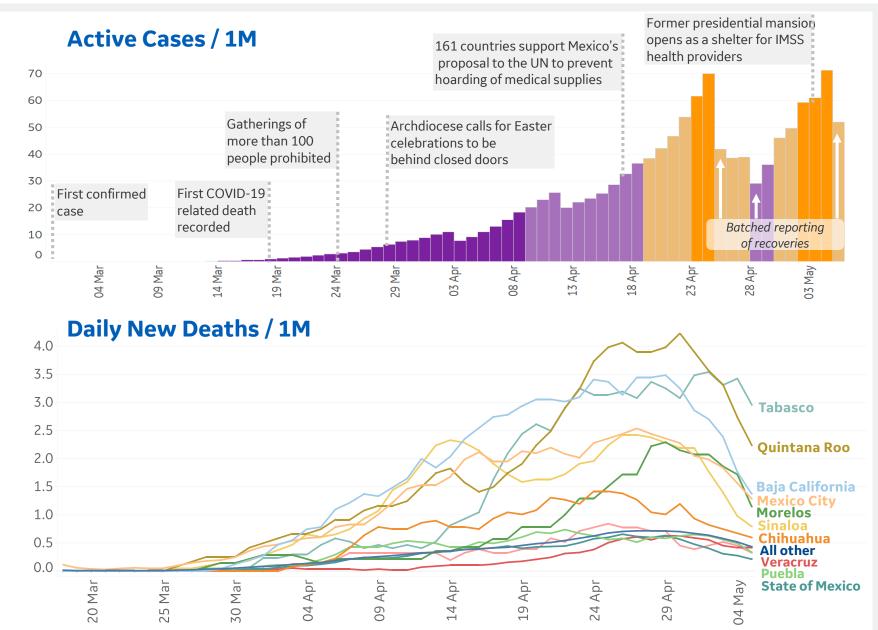




Confirmed Cases / 1M

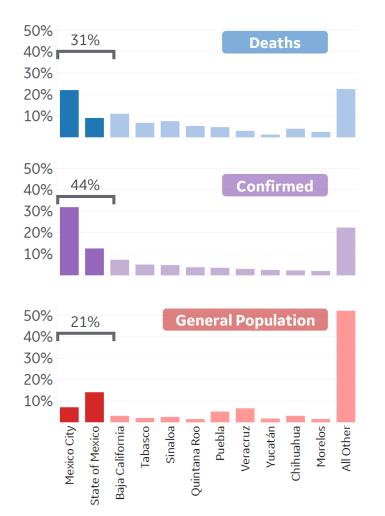






State Profiles

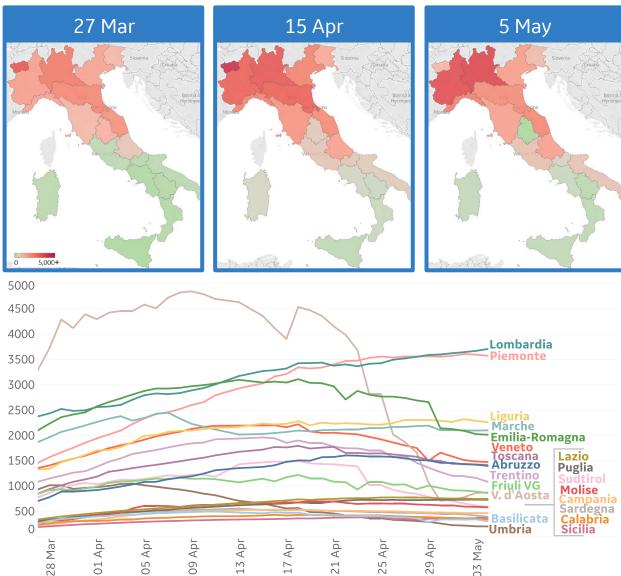
While only 21% of Mexico's population lives in Mexico City or State of Mexico, this group makes up 44% of confirmed cases and over 30% of reported deaths





01



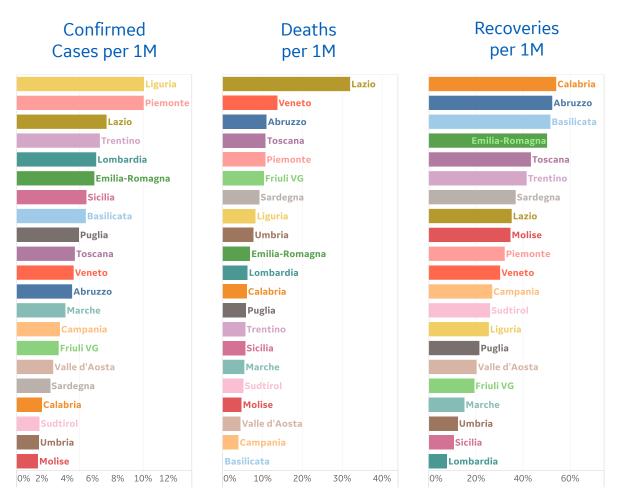


13

17

03

Percent Change Over Previous 7 Days



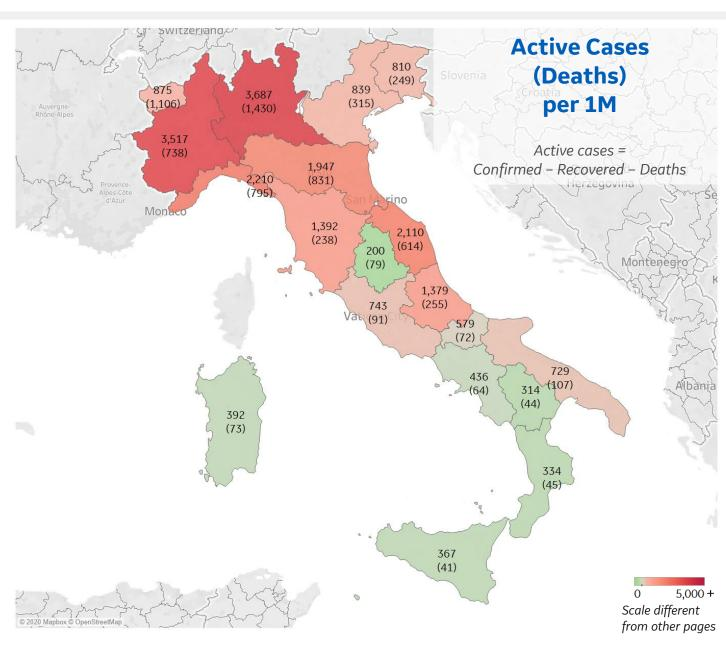
15 regions in Italy saw higher new recoveries than new cases in the last 7 days



GE Healthcare

Updated 5 May 2020, 3:30 GMT 12

Per 1		
	Today	Change
Active Cases	1,629	-1.5%
Confirmed	18 new	+2%
Deaths	4 new	+2%
Recovered	39 new	+3%



Most Active Cases per 1M

Lombardia	3,687
Piemonte	3,517
Liguria	2,210
Marche	2,110
Emilia-Romagna	1,947
Toscana	1,392
Abruzzo	1,379
Trentino-Alto Adi	971
Valle d'Aosta	875
Veneto	839



Active Cases Per 1M in Region . (Deaths) 301 (44) Today Change 1,422 per 1M (40)Active Cases 814 -0.1% 1,613 Active cases = 1.052 Confirmed 21 new +1% (283) Confirmed – Recovered – Deaths 282 Deaths 2 +1% new (9) 257 3,000 + 0 Recovered 20 new +3% (17) 1,532 (11) 249 (19) 297 (83) 339 Most Active Cases per 1M 240 (24) 120 Kaza (7) (5) 176 Madrid (67) 325 5,278 1,414 Qatar (34) (38) 392 (207) Conf: 9,455 (391) (44)Belgium 2,593 (1,264)1.62 UK 2,443 185 (24) 89 205 (12) 12195 Portugal 2,244 Zurich (41) 625 (42) (13) Conf: 2,307 1,502 (548) Netherlands 2,099 (82) Italy 1,629 470(12) Sweden 1,613 75 (0.2) 70 19 157 (2) Belarus 1.532 (3) (75) -645 (27) 1,502 Spain 874 Algeria Ireland 1,470 (9) . . . 1 Pakistan Libya 5,278 Egypt * Excludes regions with population < 1M 707 ,202 (6) © 2020 Mapbox © OpenStreetMap

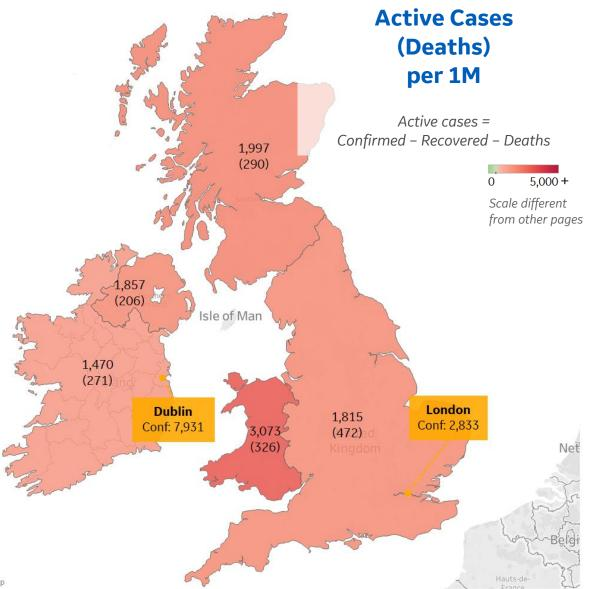


GE Hea	Ithcare CENTERS	E.

Per 1M in Region				
	Today	Change		
Active Cases	2,377	+2%		
Confirmed	63 new	+2%		
Deaths	10 new	+2%		
Recovered	0.2 new	+0.1%		

Most Active Cases per 1M

Wales	3,073
Scotland	1,997
Northern Ireland	1,857
England	1,815
Ireland	1,470



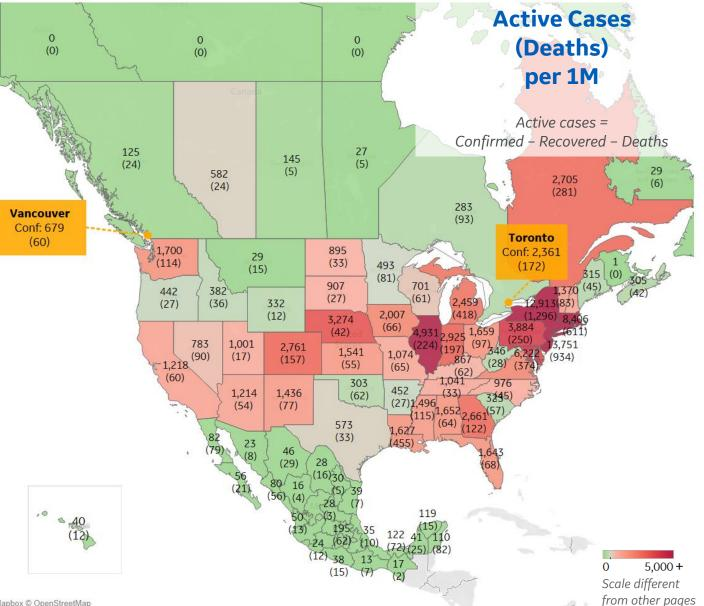




Per 1		
	Today	Change
Active Cases	1,974	+2%
Confirmed	53 new	+2%
Deaths	5 new	+3%
Recovered	14 new	+3%

Most Active Cases per 1M

New Jersey	13,751
New York	12,913
Rhode Island	8,718
Massachusetts	8,406
Connecticut	7,832
DC	6,222
Quebec	2,705
Illinois	4,931
Michigan	2,459
Louisiana	1,627



116

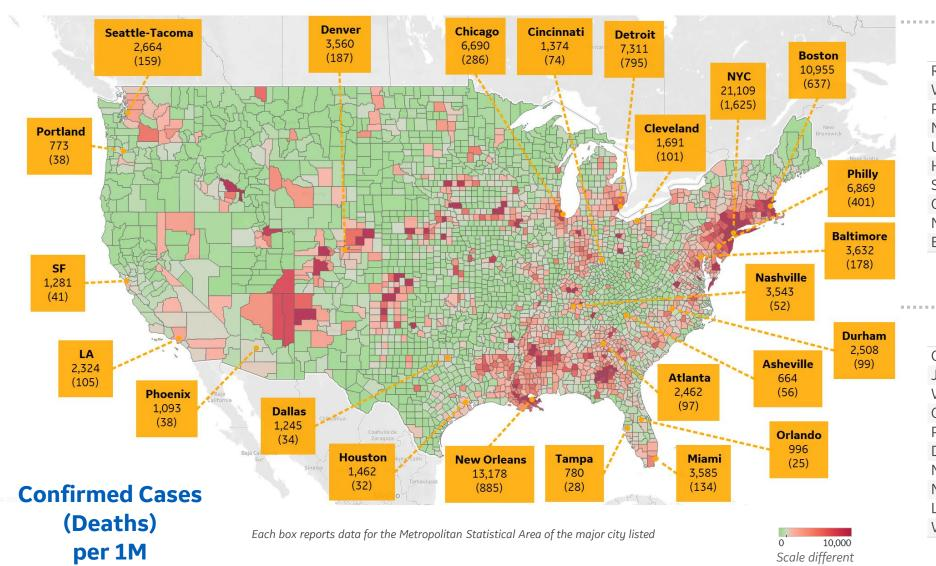
(12)



GE Healthcare

.

Updated 5 May 2020, 3:30 GMT 16



Top 10 Northeast Counties Confirmed Cases per 1M

Rockland County, NY	37,276
Westchester County, NY	31,256
Passaic County, NJ	27,494
Nassau County, NY	27,380
Union County, NJ	24,271
Hudson County, NJ	23,943
Suffolk County, NY	23,889
Orange County, NY	23,754
New York City*	21,216
Essex County, NJ	18,574

Top 10 Other US Counties Confirmed Cases per 1M

Orleans Parish, LA	16,853
Jefferson Parish, LA	15,008
Vayne County, MI	9,941
Cook County, IL	8,781
Prince George's County, MD	8,612
District of Columbia, DC	7,541
Marion County, IN	6,655
Aacomb County, MI	6,624
ake County, IL	6,274
Weld County, CO	6,025

Note: Includes counties ≥ 250K population

from other pages

* New York City counties aggregated into one reporting area

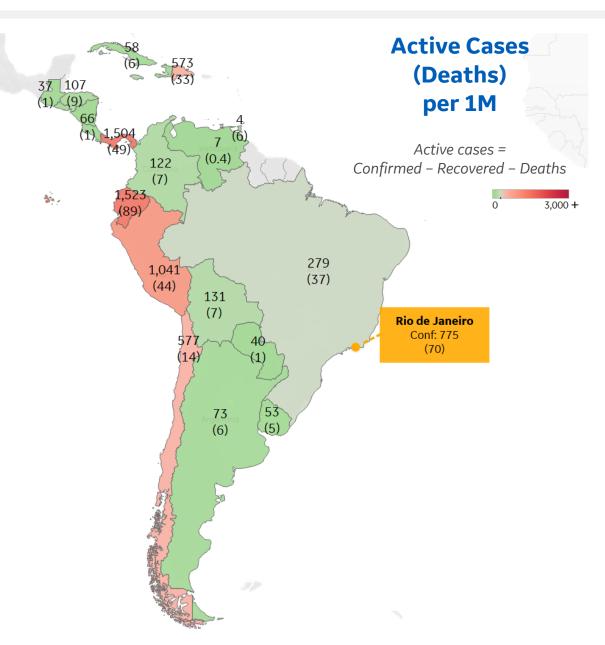


Per :		
	Today	Change
Active Cases	333	+6%
Confirmed	30 new	+6%
Deaths	2 new	+6%
Recovered	9 new	+5%

Most Active Cases per 1M

Ecuador	1,523
Panama	1,504
Peru	1,041
Chile	577
Dominican Repub	573
Brazil	279
Jamaica	138
Bolivia	131
Colombia	122
Honduras	107

* Excludes regions with population < 1M



Mexico



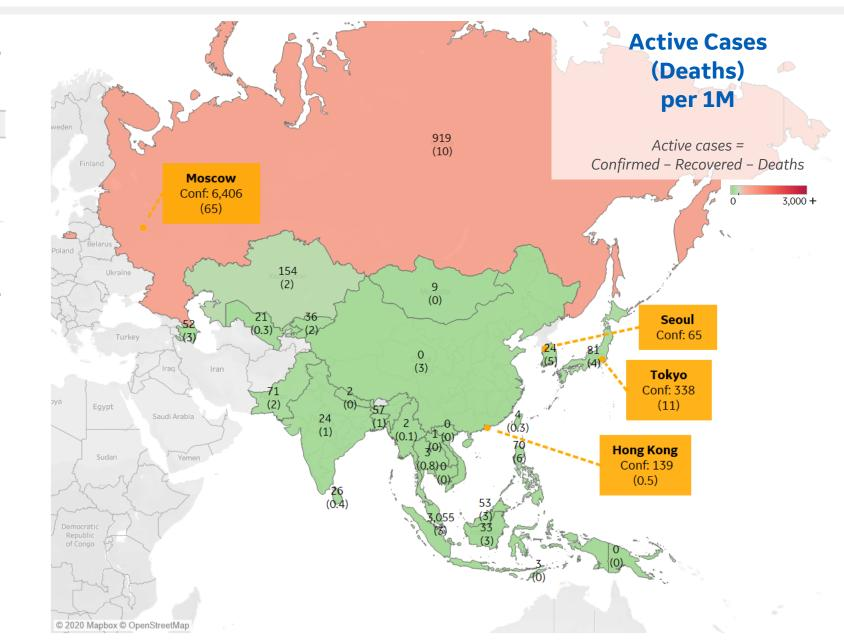
	Per 1M i	in Region	
--	----------	-----------	--

	Today	Change
Active Cases	57	+5%
Confirmed	4 new	+4%
Deaths	0.1 new	+3%
Recovered	1 new	+3%

Most Active Cases per 1M

Singapore	3,055
Russia	919
Kazakhstan	154
Japan	81
Pakistan	71
Philippines	70
Bangladesh	57
Malaysia	53
Azerbaijan	52
Kyrgyzstan	36

* Excludes regions with population < 1M





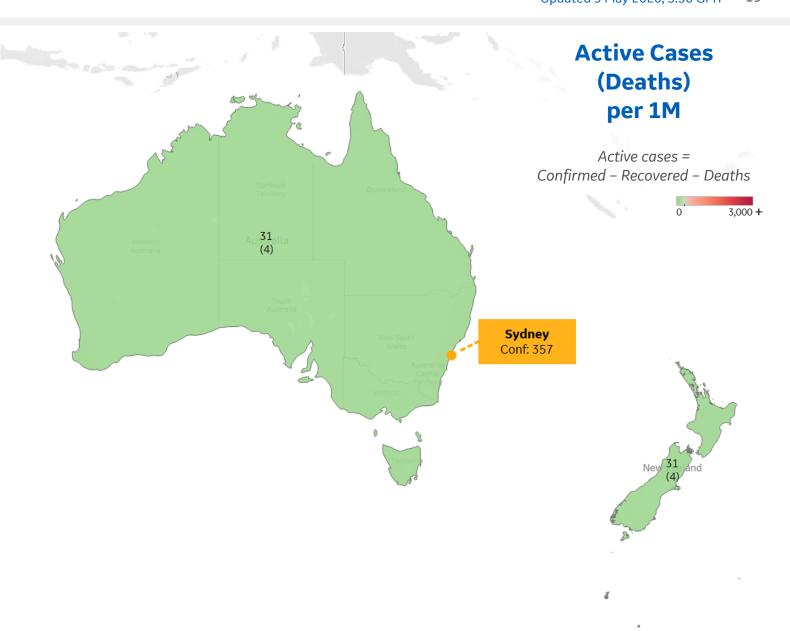
Per 1M in Region

	Today	Change
Active Cases	31	-7%
Confirmed	1 new	+0.4%
Deaths	0.1 new	+2%
Recovered	3 new	+1%

Most Active Cases per 1M

Australia	31
New Zealand	31

* Excludes regions with population < 1M



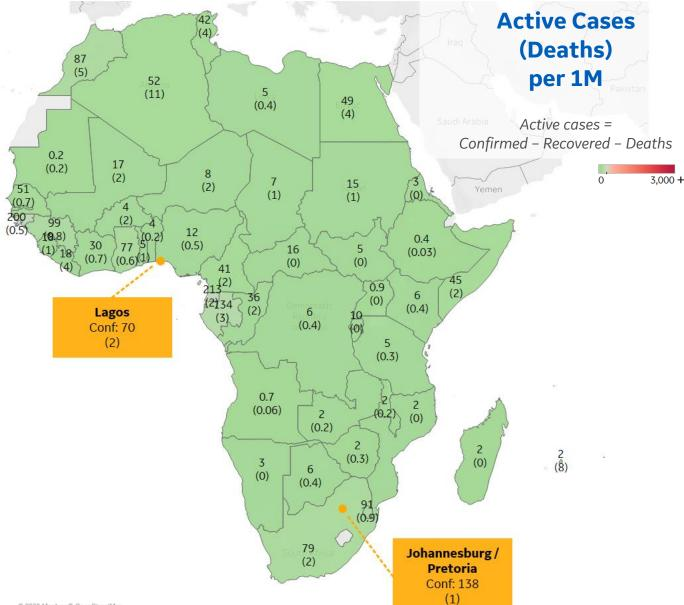


Per 1M in Region		
	Today	Change
Active Cases	23	+4%
Confirmed	2 new	+4%
Deaths	0.1 new	+4%
Recovered	1 new	+5%

Most Active Cases per 1M

Equatorial Guinea	213
Guinea-Bissau	200
Gabon	134
Guinea	99
Eswatini	91
Morocco	87
South Africa	79
Ghana	77
Algeria	52
Senegal	51

* Excludes regions with population < 1M





GE Healthcare

Johns Hopkins Coronavirus Resource Center: https://coronavirus.jhu.edu/map.html

Worldometer Coronavirus Reporting: https://www.worldometers.info/coronavirus/

Public Health England: https://www.gov.uk/government/publications/covid-19-track-coronavirus-cases

US Department of Homeland Security, Homeland Infrastructure Foundation-Level Data: https://hifld-geoplatform.opendata.arcgis.com/datasets/hospitals

City of New York, NYC Health: https://www1.nyc.gov/site/doh/covid/covid-19-data.page

Chicago Coronavirus Latest Data: https://www.chicago.gov/city/en/sites/covid-19/home/latest-data.html

National Health Commission of the PRC: http://www.nhc.gov.cn/xcs/yqtb/202003/bf66696029ba420098164607240074f8.shtml

Korean Centers for Disease Control and Prevention: http://www.cdc.go.kr/cdc_eng/

CDC, Severe Outcomes Among Patients with Coronavirus Disease 2019 (COVID-19): https://www.cdc.gov/mmwr/volumes/69/wr/mm6912e2.htm

COVID-19 Information for Switzerland: https://www.corona-data.ch/

WHO Europe, Surveillance Report: http://www.euro.who.int/en/health-topics/health-emergencies/coronavirus-covid-19/weekly-surveillance-report

WHO Europe, Principles for Transition: http://www.euro.who.int/en/media-centre/sections/statements/2020/statement-transition-to-a-new-normal-during-the-covid-19-pandemic-must-be-guided-by-public-health-principles

UK Office for National Statistics https://www.ons.gov.uk/peoplepopulationandcommunity/birthsdeathsandmarriages/deaths/bulletins/deathsregisteredw eeklyinenglandandwalesprovisional/weekending24april2020

Public Health Authority of Sweden: https://www.folkhalsomyndigheten.se/smittskydd-beredskap/utbrott/aktuella-utbrott/covid-19/bekraftade-fall-i-sverige

National Public Health Agency of France: https://www.santepubliquefrance.fr/regions/ile-de-france/documents/bulletin-regional/2020/covid-19-pointepidemiologique-en-ile-de-france-du-23-avril-2020

Italian Ministry of Health: <u>http://www.salute.gov.it/portale/nuovocoronavirus/dettaglioContenutiNuovoCoronavirus.jsp?lingua=italiano&id=5351&a rea=nuovoCoronavirus&menu=vuoto</u>

Italian Department of Civil Protection, COVID Monitoring: http://opendatadpc.maps.arcgis.com/apps/opsdashboard/index.html#/b0c68bce2cce478eaac82fe38d4138b1 New South Wales Government: https://www.health.nsw.gov.au/Infectious/diseases/Pages/covid-19-latest.aspx

Provincial Health Services Authority of Canada. BC Center for Disease Control: http://www.bccdc.ca/about/news-stories/stories/2020/information-on-novel-coronavirus

Coronavirus Cases in Japan by Prefecture, Nippon Communications Foundation: https://www.nippon.com/en/japan-data/h00657/coronavirus-cases-in-japan-by-prefecture.html

Government of Ireland: <u>https://www.gov.ie/en/press-release/a8debf-statement-from-the-national-public-health-emergency-team-friday-apri/</u>

The Lancet Infectious Disease, Estimates of the severity of coronavirus disease 2019: https://www.thelancet.com/journals/laninf/article/PIIS1473-3099(20)30243-7/fulltext#seccestitle230

Ministry of Health of Portugal, Status Reports: https://covid19.min-saude.pt/relatorio-de-situacao/

Coordination Center for Health Emergencies, Spain: https://www.mscbs.gob.es/profesionales/saludPublica/ccayes/alertasActual/nCov-China/documentos/Actualizacion_78_COVID-19.pdf

Our World in Data, Testing: https://ourworldindata.org/coronavirus

BBC News Services, Coronavirus Tracking: https://www.bbc.com/news/uk-51768274

City of Toronto: https://www.toronto.ca/home/covid-19/media-room/covid-19-status-of-cases-in-toronto/

General Secretariat for Health, Spain: https://www.mscbs.gob.es/profesionales/saludPublica/ccayes/alertasActual/nCov-China/home.htm

CDC, National Vital Statistics Reports: https://www.cdc.gov/nchs/data/nvsr/nvsr68/nvsr68_06-508.pdf

The COVID Tracking Project: https://covidtracking.com/data/

CIA World Factbook: https://www.cia.gov/library/publications/resources/the-world-factbook/

Timeline of COVID events in Mexico: https://www.gob.mx/salud/prensa/077-se-confirma-en-mexico-caso-importado-de-coronavirus-covid-19?idiom=es https://www.jornada.com.mx/ultimas/politica/2020/03/18/fallece-victima-de-covid-19-en-el-iner-9638.html https://www.milenio.com/politica/arquidiocesis-celebracion-semana-santa-puerta-cerrada https://world-today-news.com/161-countries-support-mexicos-proposal-to-the-un-to-avoid-hoarding-inputs-against-covid-19/ https://www.informador.mx/mexico/Habilitan-Los-Pinos-como-albergue-para-medicos-y-enfermeras-20200504-0034.html

Secretary of Health, Mexico: https://www.gob.mx/salud/en