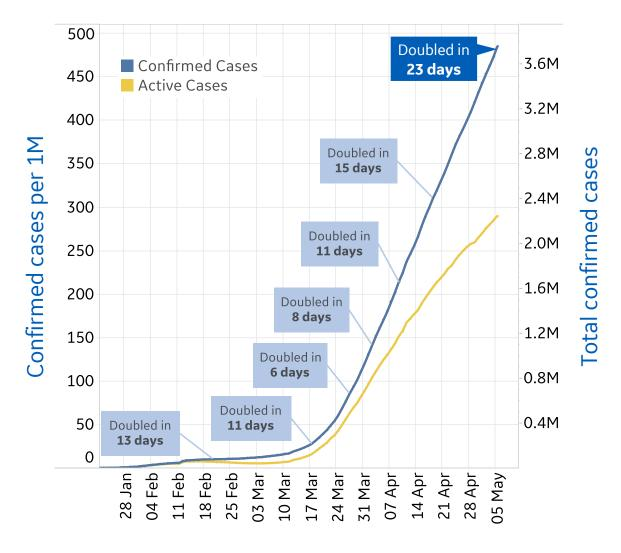


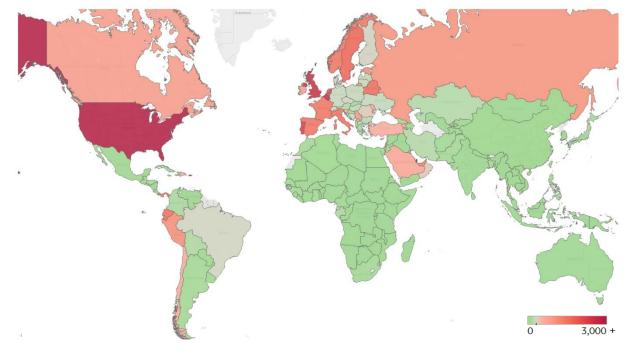
GE Healthcare COMMAND CENTERS

Updated 7 May 2020, 3:30 GMT 1

Trend since 22 Jan



Today per 1M Active cases = Confirmed – Recovered – Deaths



Per 1M:	Today	Change		
Active Cases	290	+2%		
Confirmed	12 new	+3%		
Deaths	1 new	+3%		
Recovered	6 new	+4%		



Volume		Today		Total since 22 Jan		Per 1N	Per 1M		Today		Total since 22 J		ince 22 Jan		
	Active Cases	Confirmed	Deaths	Recovered	Confirmed Cases	Total Deaths	Total Recovered		Active Cases	Confirmed	Deaths	Recovered	Confirmed Cases	Total Deaths	Total Recovered
US	965,262	24,252	2,367	119	1,228,603	73,431	189,910	Qatar	5,515	288	0	51	6,238	4	718
UK	171,275	6,116	649	8	202,359	30,150	934	Singapore	3,170	135	0	20	3,452	3	279
Russia	143,065	10,559	86	1,462	165,929	1,537	21,327	US	2,916	73	7	0	3,712	222	574
France	94,333	3,537	275	1,237	174,224	25,812	54,079	Belgium	2,564	23	28	25	4,382	720	1,098
Italy	91,528	1,444	369	8,014	214,457	29,684	93,245	UK	2,523	90	10	0	2,981	444	14
Spain	68,466	996	244	2,516	220,325	25,857	126,002	Portugal	2,257	47	1	33	2,568	107	204
Brazil	66,653	11,156	650	3,149	126,611	8,588	51,370	Netherlands	2,110	14	2	0	2,423	305	9
Turkey	49,958	2,253	64	4,917	131,744	3,584	78,202	Sweden	1,674	70	9	0	2,368	291	403
Netherlands	36,151	232	36	7	41,518	5,221	146	Belarus	1,561	96	1	65	2,038	12	464
Canada	32,144	1,479	176	1,178	64,694	4,366	28,184	Panama	1,542	48	2	8	1,792	51	199
Belgium	29,711	272	323	290	50,781	8,339	12,731	Ecuador	1,521	0	3	0	1,807	92	195
Ecuador	26,830	0	49	0	31,881	1,618	3,433	Italy	1,514	24	6	133	3,547	491	1,542
Saudi Arabia	24,946	1,687	9	1,352	31,938	209	6,783	Spain	1,464	21	5	54	4,712	553	2,695
Portugal	23,017	480	15	333	26,182	1,089	2,076	France	1,445	54	4	19	2,669	395	828
Germany	20,987	1,155	282	4,800	168,162	7,275	139,900	UAE	1,236	55	1	21	1,591	16	340
Singapore	18,544	788	2	115	20,198	20	1,634	Bahrain	1,214	126	0	58	2,312	5	1,093
Sweden	16,903	702	87	0	23,918	2,941	4,074	Russia	980	72	1	10	1,137	11	146
Qatar	15,890	830	0	146	17,972	12	2,070	Canada	852	39	5	31	1,714	116	747
Belarus	14,755	905	5	617	19,255	112	4,388	Saudi Arabia	717	48	0	39	917	6	195
Iran	13,645	1,680	78	1,112	101,650	6,418	81,587	Israel	628	2	0	20	1,884	28	1,229
UAE	12,222	546	11	206	15,738	157	3,359	Turkey	592	27	1	58	1,562	42	927
Japan	10,201	0	0	0	15,253	556	4,496	Brazil	314	52	3	15	596	40	242
Panama	6,654	208	8	36	7,731	218	859	Germany	250	14	3	57	2,007	87	1,670
Israel	5,434	21	1	172	16,310	239	10,637	Iran	162	20	1	13	1,210	76	971
Bahrain	2,066	214	0	98	3,934	8	1,860	Japan	81	0	0	0	121	4	36
Europe	642,455	18,322	2,440	24,224	1,331,234	145,215	543,564	Europe	1,051	30	4	40	2,177	238	889
Total World	2,246,097	92,650	6,592	46,581	3,755,341	263,831	1,245,413	Total World	290	12	1	6	485	34	161

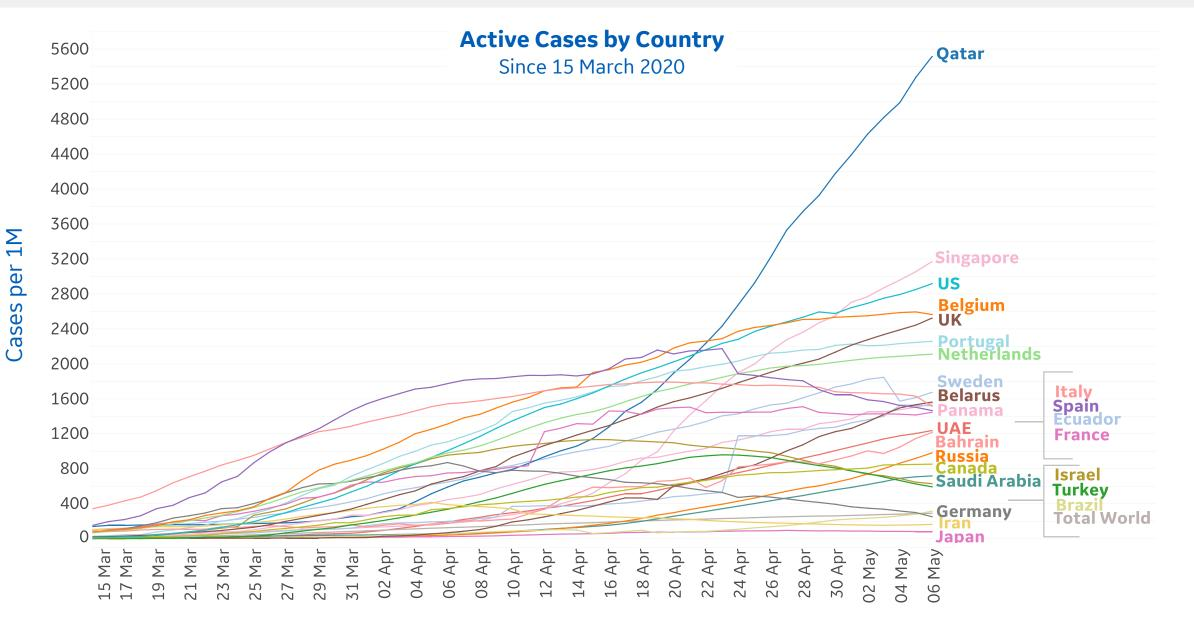
Worldwide reported deaths increased 16% since 5 May

Global Summary

10°01

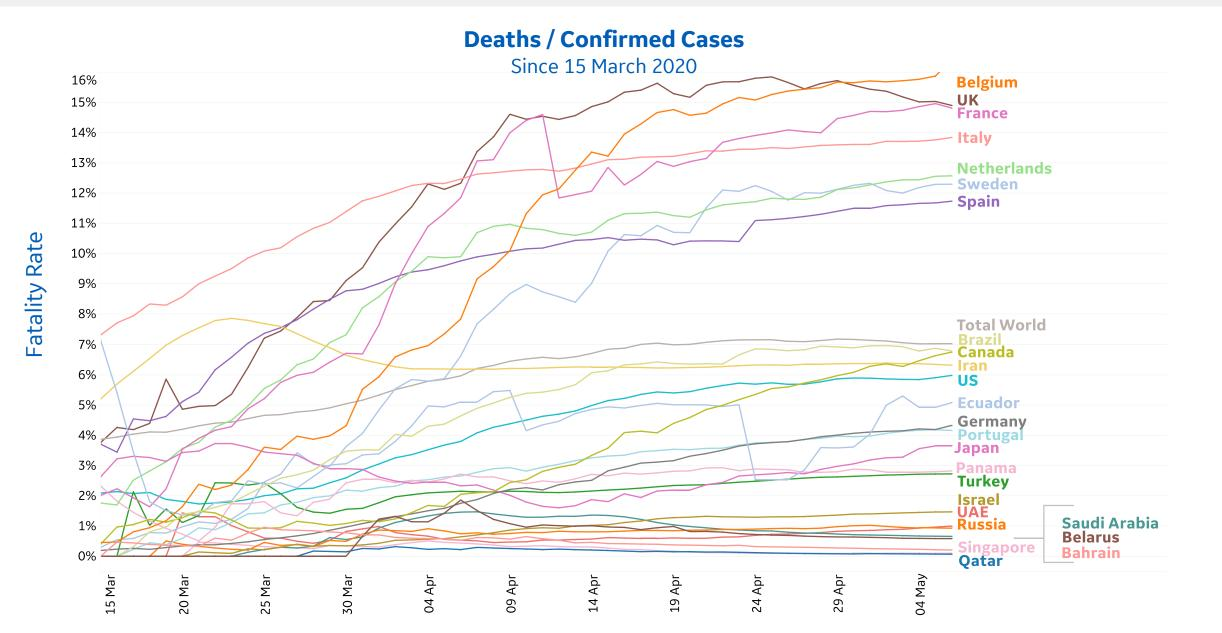
Confirmed cases in **Singapore** increased 25% since 30 Apr





y 202





{°°°'

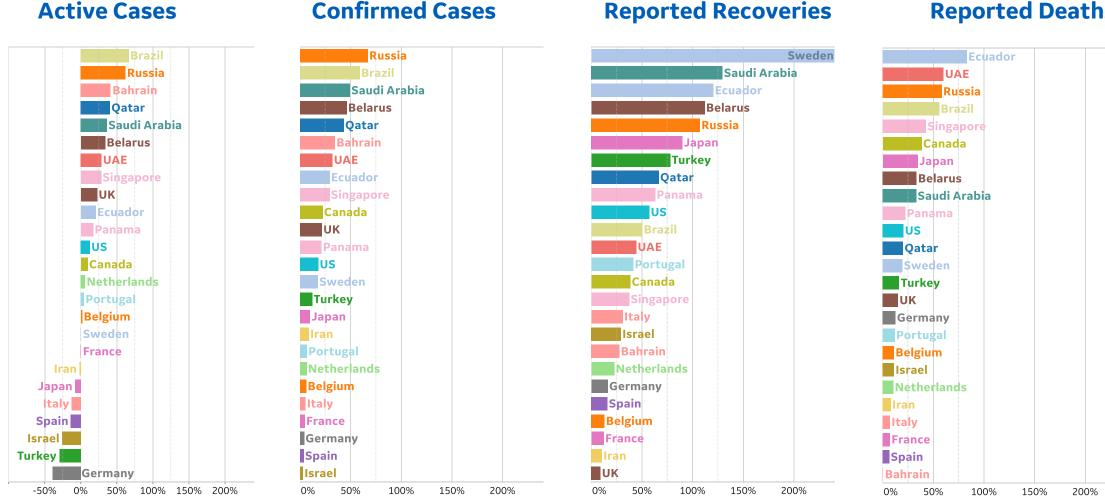
Active Cases

Percent Change in Case Volume by Country

GE Healthcare ge) COMMAND CENTERS

5

Over Previous 7 days



Reported Deaths

* Recoveries in Sweden increased 300% due to batched reporting



6

North America Key

Europe

Middle East

7.0

6.5

6.0

5.5

5.0

4.5

4.0

3.5

3.0

2.5

2.0

1.5

1.0 0.5

0.0

27 Jan

06 Feb

16 Feb

Central/South America Asia

07 Mar

26 Feb

17 Mar

27 Mar

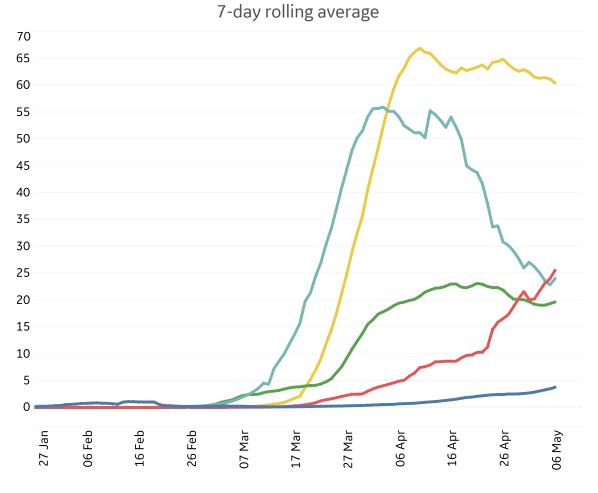
06 Apr

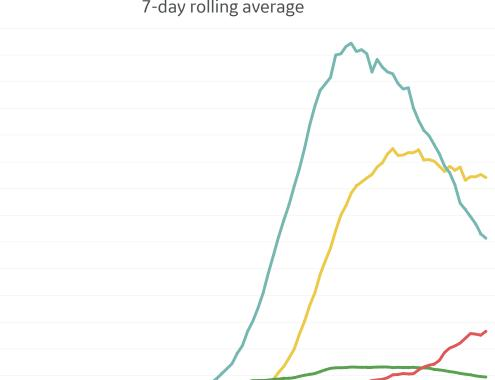
16 Apr

26 Apr

06 May

New Confirmed Cases / 1M





New Deaths / 1M

7-day rolling average

🛞 Feature: Global Testing Continuum



Updated 7 May 2020, 3:30 GMT

Number of Tests Performed per 1M by Region

For regions with population > 1M



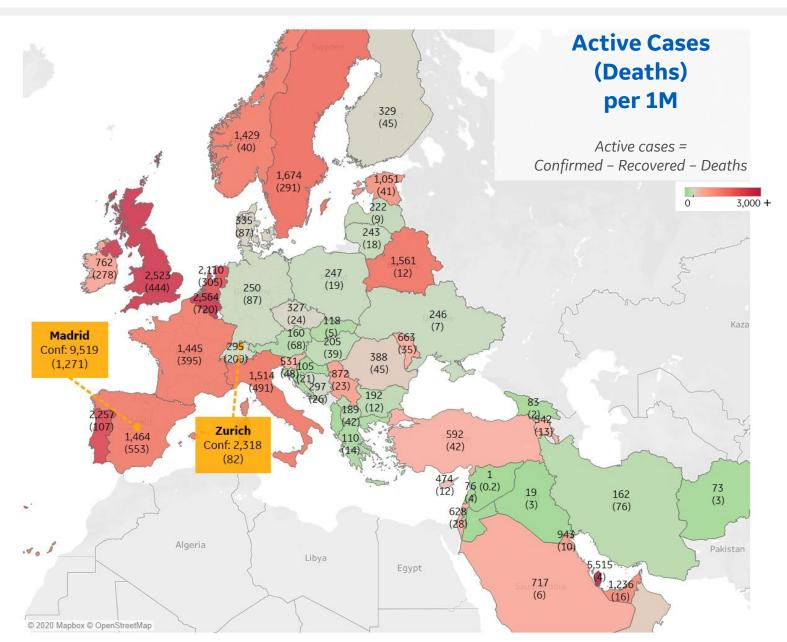


8

Per :	LM in Region			
	Today	Change		
Active Cases	805	-1.1%		
Confirmed	27 new	+2%		
Deaths	3 new	+2%		
Recovered	34 new	+5%		

Most Active Cases per 1M

Qatar	5,515
Belgium	2,564
UK	2,523
Portugal	2,257
Netherlands	2,110
Sweden	1,674
Belarus	1,561
Italy	1,514
Spain	1,464
France	1,445



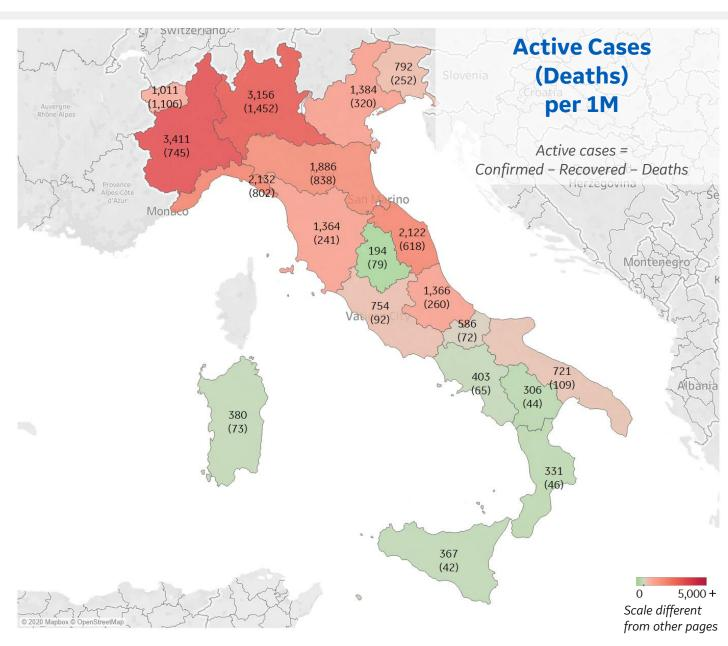


GE Healthcare COMMAND CENTERS

9

Updated 7 May 2020, 3:30 GMT

Per 1	M in Region	
	Today	Change
Active Cases	1,514	-7%
Confirmed	24 new	+2%
Deaths	6 new	+2%
Recovered	133 new	+4%



Most Active Cases per 1M

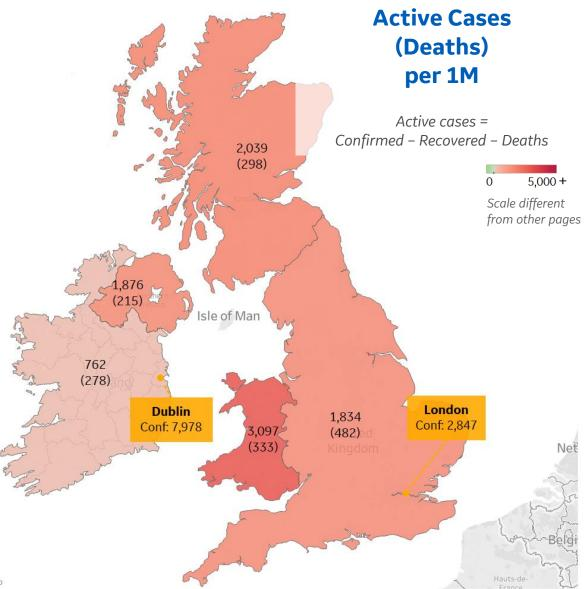
Piemonte	3,411
Lombardia	3,156
Liguria	2,132
Marche	2,122
Emilia-Romagna	1,886
Veneto	1,384
Abruzzo	1,366
Toscana	1,364
Valle d'Aosta	1,011
Trentino-Alto Adi	916



GE Healthcare COMMAND CENTERS	YE)
---	-----

Per 1	M in Region			
	Today	Change		
Active Cases	2,404	+1%		
Confirmed	88 new	+3%		
Deaths	9 new	+2%		
Recovered	51 new	+26%		

Wales	3,097
Scotland	2,039
Northern Ireland	1,876
England	1,834
Ireland	762



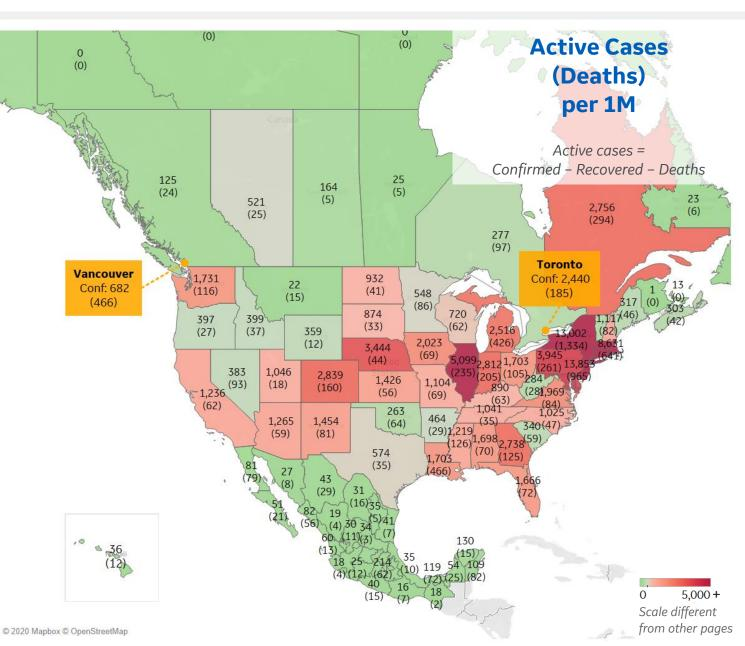


GE Healthcare	E)
COMMAND CENTERS	.00

Per 1	M in Region	
	Today	Change
Active Cases	2,018	+2%
Confirmed	55 new	+2%
Deaths	6 new	+4%
Recovered	5 new	+1%

Most Active Cases per 1M

New Jersey	13,853
New York	13,002
Rhode Island	8,656
Massachusetts	8,631
Connecticut	7,913
DC	6,201
Quebec	2,756
Illinois	5,099
Michigan	2,516
Louisiana	1,703

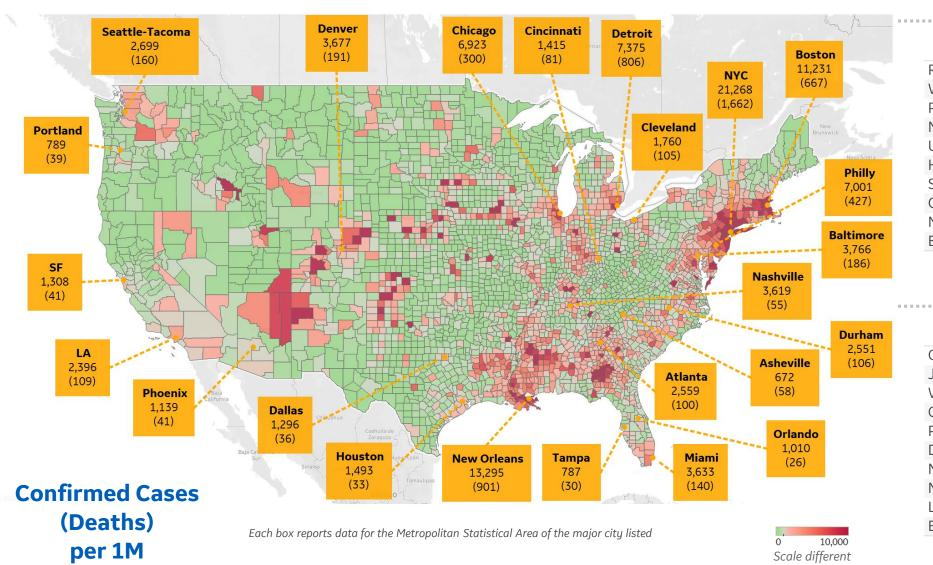




GE Healthcare

.

Updated 7 May 2020, 3:30 GMT 12



Top 10 Northeast Counties Confirmed Cases per 1M

Rockland County, NY	37,460
Westchester County, NY	31,448
Passaic County, NJ	27,840
Nassau County, NY	27,525
Union County, NJ	24,453
Hudson County, NJ	24,089
Suffolk County, NY	24,071
Orange County, NY	23,939
New York City*	21,393
Essex County, NJ	18,713

Top 10 Other US Counties Confirmed Cases per 1M

Orleans Parish, LA	16,937
Jefferson Parish, LA	15,154
Wayne County, MI	10,044
Cook County, IL	9,065
Prince George's County, MD	8,946
District of Columbia, DC	7,738
Marion County, IN	6,977
Macomb County, MI	6,673
_ake County, IL	6,502
Brown County, WI	6,249

Note: Includes counties ≥ 250K population

from other pages

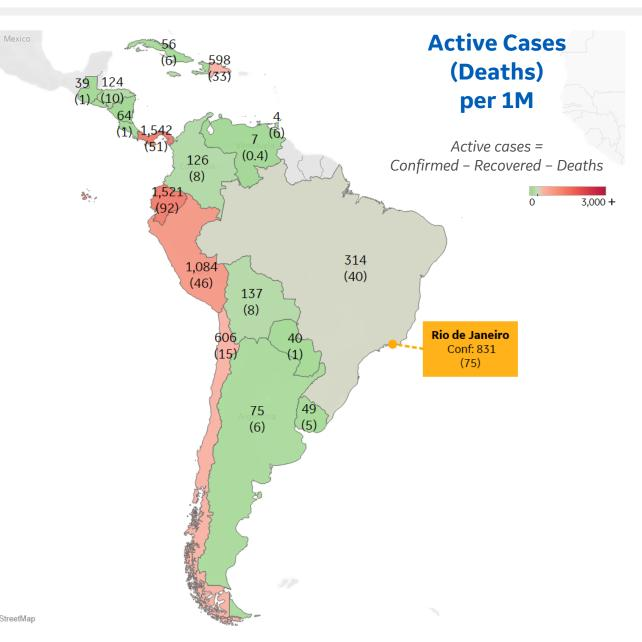
* New York City counties aggregated into one reporting area



Per	Per 1M in Region	
	Today	Change
Active Cases	327	+6%
Confirmed	33 new	+7%
Deaths	2 new	+7%
Recovered	12 new	+7%

Most Active Cases per 1M

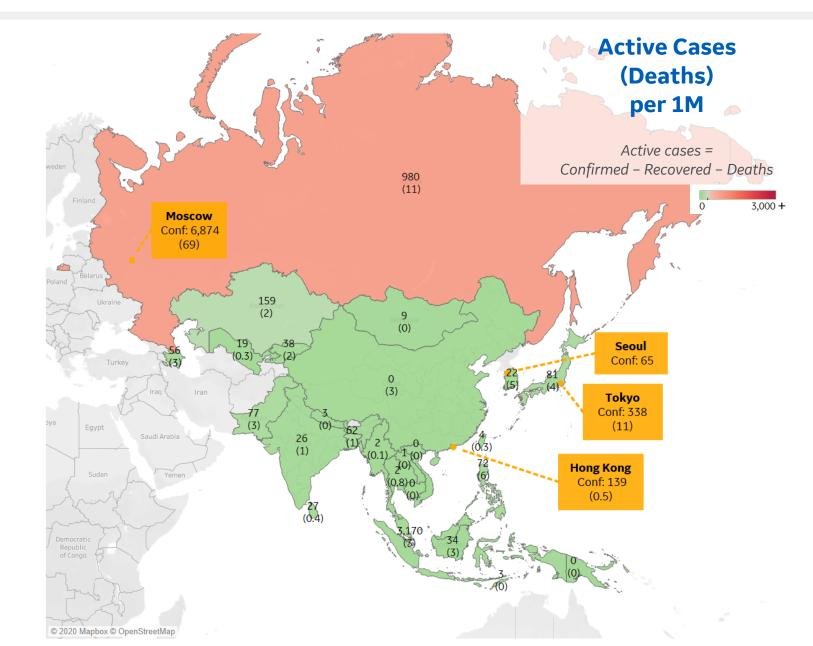
Panama	1,542
Ecuador	1,521
Peru	1,084
Chile	606
Dominican Repub	598
Brazil	314
Jamaica	139
Bolivia	137
Colombia	126
Honduras	124





	Per 1M in Region	
	Today	Change
Active Cases	60	+6%
Confirmed	4 new	+5%
Deaths	0.1 new	+3%
Recovered	1 new	+3%

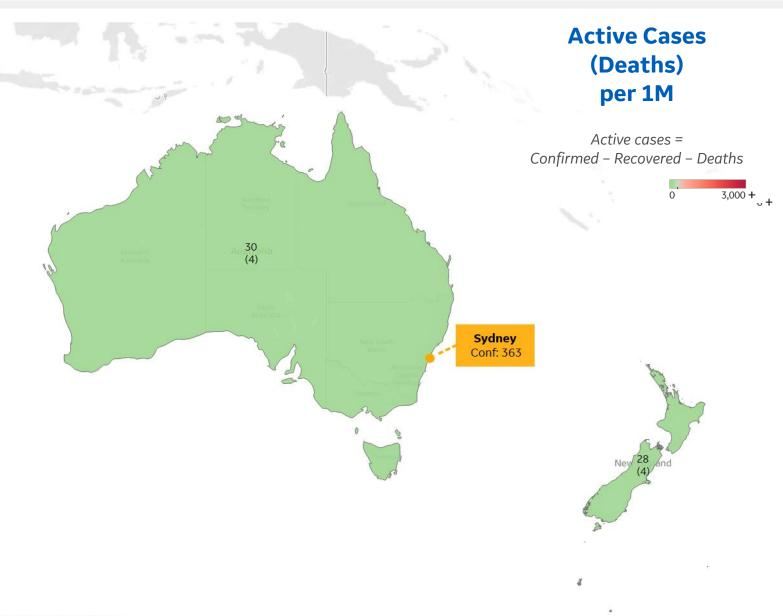
Singapore	3,170
Russia	980
Kazakhstan	159
Japan	81
Pakistan	77
Philippines	72
Bangladesh	62
Azerbaijan	56
Malaysia	50
Kyrgyzstan	38





	Per 1M in Region	
	Today	Change
Active Cases	29	-5%
Confirmed	1 new	+0.2%
Deaths	0 new	+0%
Recovered	2 new	+1%

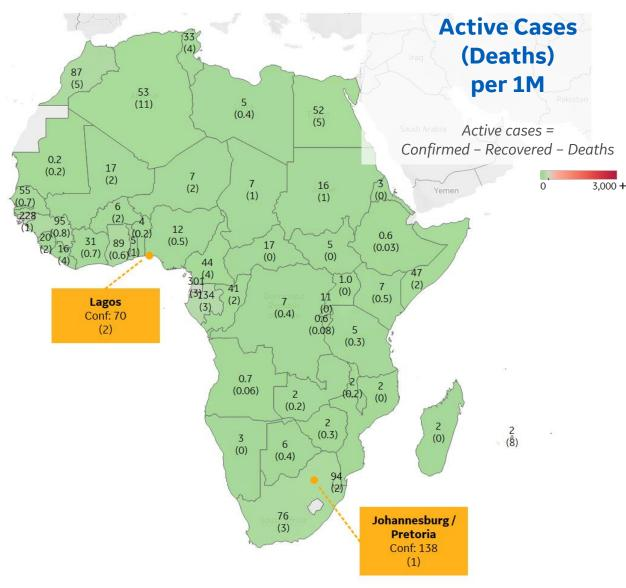
Australia	30
New Zealand	28





	Per 1M in Region	
	Today	Change
Active Cases	24	+4%
Confirmed	2 new	+5%
Deaths	0.1 new	+5%
Recovered	1 new	+8%

Equatorial Guinea	301
Guinea-Bissau	228
Gabon	134
Guinea	95
Eswatini	94
Ghana	89
Morocco	87
South Africa	76
Senegal	55
Algeria	53





GE Healthcare

Updated 7 May 2020, 3:30 GMT 17

Johns Hopkins Coronavirus Resource Center: https://coronavirus.jhu.edu/map.html

Worldometer Coronavirus Reporting: https://www.worldometers.info/coronavirus/

Public Health England: https://www.gov.uk/government/publications/covid-19-track-coronavirus-cases

US Department of Homeland Security, Homeland Infrastructure Foundation-Level Data: https://hifld-geoplatform.opendata.arcgis.com/datasets/hospitals

City of New York, NYC Health: https://www1.nyc.gov/site/doh/covid/covid-19-data.page

Chicago Coronavirus Latest Data: https://www.chicago.gov/city/en/sites/covid-19/home/latest-data.html

National Health Commission of the PRC: http://www.nhc.gov.cn/xcs/yqtb/202003/bf66696029ba420098164607240074f8.shtml

Korean Centers for Disease Control and Prevention: http://www.cdc.go.kr/cdc_eng/

CDC, Severe Outcomes Among Patients with Coronavirus Disease 2019 (COVID-19): https://www.cdc.gov/mmwr/volumes/69/wr/mm6912e2.htm

COVID-19 Information for Switzerland: https://www.corona-data.ch/

WHO Europe, Surveillance Report: http://www.euro.who.int/en/health-topics/health-emergencies/coronavirus-covid-19/weekly-surveillance-report

WHO Europe, Principles for Transition: http://www.euro.who.int/en/media-centre/sections/statements/2020/statement-transition-to-a-new-normal-during-the-covid-19-pandemic-must-be-guided-by-public-health-principles

UK Office for National Statistics https://www.ons.gov.uk/peoplepopulationandcommunity/birthsdeathsandmarriages/deaths/bulletins/deathsregisteredw eeklyinenglandandwalesprovisional/weekending24april2020

Public Health Authority of Sweden: https://www.folkhalsomyndigheten.se/smittskydd-beredskap/utbrott/aktuella-utbrott/covid-19/bekraftade-fall-i-sverige

National Public Health Agency of France: https://www.santepubliquefrance.fr/regions/ile-de-france/documents/bulletin-regional/2020/covid-19-pointepidemiologique-en-ile-de-france-du-23-avril-2020

Italian Ministry of Health: <u>http://www.salute.gov.it/portale/nuovocoronavirus/dettaglioContenutiNuovoCoronavirus.jsp?lingua=italiano&id=5351&a rea=nuovoCoronavirus&menu=vuoto</u>

Italian Department of Civil Protection, COVID Monitoring: http://opendatadpc.maps.arcgis.com/apps/opsdashboard/index.html#/b0c68bce2cce478eaac82fe38d4138b1

Institute for Health Metrics and Evaluation, COVID Projections: https://covid19.healthdata.org/united-states-of-america New South Wales Government: https://www.health.nsw.gov.au/Infectious/diseases/Pages/covid-19-latest.aspx

Provincial Health Services Authority of Canada. BC Center for Disease Control: http://www.bccdc.ca/about/news-stories/stories/2020/information-on-novel-coronavirus

Coronavirus Cases in Japan by Prefecture, Nippon Communications Foundation: https://www.nippon.com/en/japan-data/h00657/coronavirus-cases-in-japan-by-prefecture.html

Government of Ireland: <u>https://www.gov.ie/en/press-release/a8debf-statement-from-the-national-public-health-emergency-team-friday-apri/</u>

The Lancet Infectious Disease, Estimates of the severity of coronavirus disease 2019: https://www.thelancet.com/journals/laninf/article/PIIS1473-3099(20)30243-7/fulltext#seccestitle230

Ministry of Health of Portugal, Status Reports: https://covid19.min-saude.pt/relatorio-de-situacao/

Coordination Center for Health Emergencies, Spain: https://www.mscbs.gob.es/profesionales/saludPublica/ccayes/alertasActual/nCov-China/documentos/Actualizacion_78_COVID-19.pdf

Our World in Data, Testing: https://ourworldindata.org/coronavirus

BBC News Services, Coronavirus Tracking: https://www.bbc.com/news/uk-51768274

City of Toronto: https://www.toronto.ca/home/covid-19/media-room/covid-19-status-of-cases-in-toronto/

General Secretariat for Health, Spain: https://www.mscbs.gob.es/profesionales/saludPublica/ccayes/alertasActual/nCov-China/home.htm

CDC, National Vital Statistics Reports: https://www.cdc.gov/nchs/data/nvsr/nvsr68/nvsr68_06-508.pdf

The COVID Tracking Project: https://covidtracking.com/data/

CIA World Factbook: https://www.cia.gov/library/publications/resources/the-world-factbook/

Timeline of COVID events in Mexico:

https://www.gob.mx/salud/prensa/077-se-confirma-en-mexico-caso-importado-de-coronavirus-covid-19?idiom=es https://www.jornada.com.mx/ultimas/politica/2020/03/18/fallece-victima-de-covid-19-en-el-iner-9638.html https://www.milenio.com/politica/arquidiocesis-celebracion-semana-santa-puerta-cerrada https://world-today-news.com/161-countries-support-mexicos-proposal-to-the-un-to-avoid-hoarding-inputs-against-covid-19/ https://www.informador.mx/mexico/Habilitan-Los-Pinos-como-albergue-para-medicos-y-enfermeras-20200504-0034.html

Secretary of Health, Mexico: https://www.gob.mx/salud/en