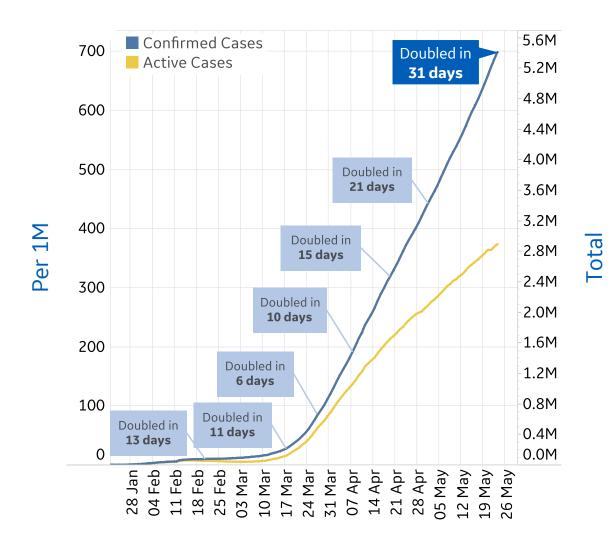




GE Healthcare COMMAND CENTERS

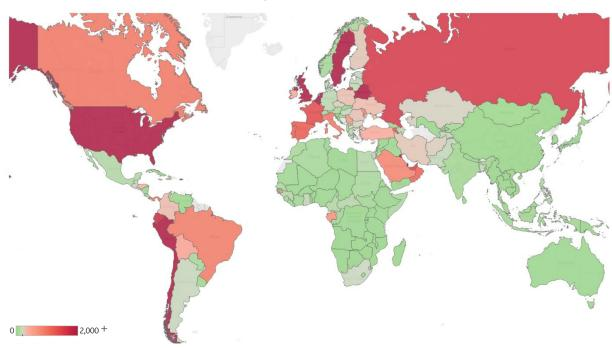
Updated 25 May 2020, 3:30 GMT

#### **Trend since 22 Jan**



#### **Today per 1M**

Active cases = Confirmed - Recovered - Deaths



Per 1M:	Today	Change
Active Today	374	+1%
Active	5 new	+1%
Confirmed	13 new	+2%
Deaths	0.4 new	+1%
Recovered	7 new	+3%



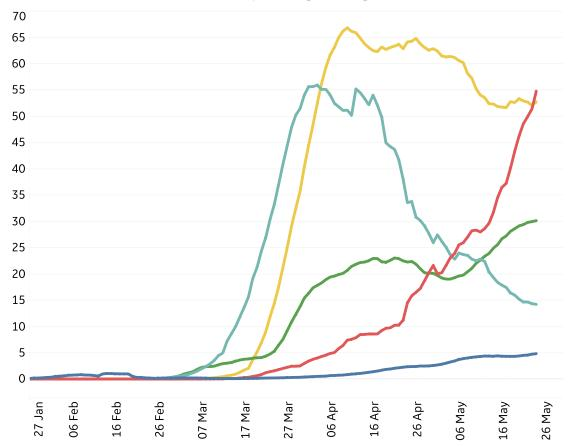
Updated 25 May 2020, 3:30 GMT

### **New Confirmed Cases & New Deaths**

**North America Europe** Middle East **Central/South America** 

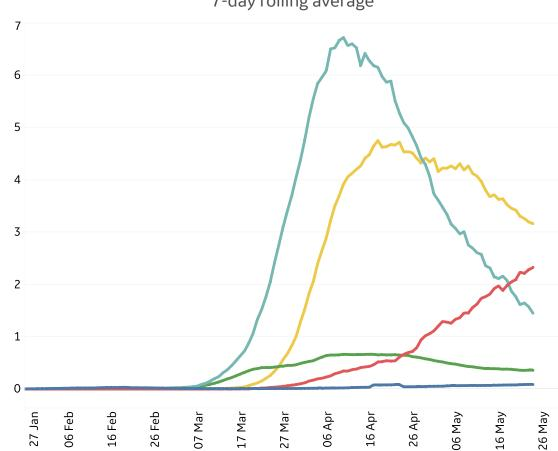
#### **New Confirmed Cases / 1M**

7-day rolling average



#### New Deaths / 1M

7-day rolling average



## **Top 50 Countries: Per 1M**

v 2020 3·30 GMT					
	120	าวก	Z.Z0	CMT	

1 - 25		Today			Total since 22 Jan		
	Active Today	Confirmed	Deaths	Recovered	Total Confirmed	Total Deaths	Total Recovered
Qatar	11,982	521	1	228	15,173	8	3,183
US	3,561	62	2	17	4,964	295	1,108
Kuwait	3,519	196	2	86	4,988	37	1,432
UK	3,283	36	2	0	3,843	543	17
Singapore	2,857	94	0	170	5,404	4	2,543
Belgium	2,808	24	4	10	4,926	801	1,318
Bahrain	2,666	197	1	72	5,370	8	2,696
Sweden	2,425	27	1	0	3,313	396	492
Belarus	2,312	101	1	66	3,831	21	1,498
Netherlands	2,301	10	1	0	2,652	341	10
Chile	2,105	194	2	83	3,615	38	1,472
Peru	2,023	128	3	57	3,638	105	1,510
Ecuador	1,705	28	1	0	2,083	176	202
Russia	1,560	59	1	36	2,361	24	776
UAE	1,434	79	0	56	2,981	25	1,522
France	1,373	10	2	12	2,799	435	992
Spain	1,212	10	2	0	5,043	615	3,216
Armenia	1,187	121	1	43	2,248	27	1,034
Portugal	1,153	15	1	965	3,003	129	1,721
Oman	1,136	100	0	17	1,522	7	379
Panama	1,006	81	2	0	2,532	71	1,455
Canada	943	25	2	18	2,281	173	1,166
Italy	936	9	1	27	3,802	542	2,323
Brazil	897	74	3	34	1,709	107	705
Saudi Arabia	823	69	0	66	2,084	11	1,250

26 - 50			Today	Total since 22 Jan			2 Jan
	Active Today	Confirmed	Deaths	Recovered	Total Confirmed	Total Deaths	Total Recovered
EU	794	9	1	30	2,532	282	1,456
Moldova	776	25	2	64	1,758	62	920
Gabon	657	0	0	0	869	5	206
Serbia	580	8	0	18	1,277	27	670
Dom. Rep.	572	35	0	26	1,364	42	750
Eq. Guinea	559	0	0	0	684	8	118
Guinea-Bissau	542	0	0	0	566	3	21
Bolivia	461	30	1	2	537	21	54
Turkey	401	14	0	13	1,859	51	1,407
Ireland	399	12	1	0	4,990	326	4,265
Honduras	333	48	1	3	399	18	47
Colombia	303	20	0	6	416	14	99
Ukraine	303	9	0	5	480	14	163
Poland	294	10	0	6	563	26	243
Romania	285	11	0	11	939	62	593
Cyprus	268	7	0	0	774	14	492
Iran	268	26	1	21	1,616	88	1,260
Finland	266	2	0	0	1,187	55	866
Israel	264	1	0	7	1,931	32	1,635
Czechia	239	6	0	4	836	29	568
Afghanistan	239	15	0	1	272	6	28
Kazakhstan	221	33	0	8	454	2	232
North Macedo	213	18	0	6	949	54	683
Bulgaria	210	3	1	5	349	19	121
Total World	374	13	0	7	698	45	280



### **Top 50 Countries: Raw Volume**

.30	GI	TN	

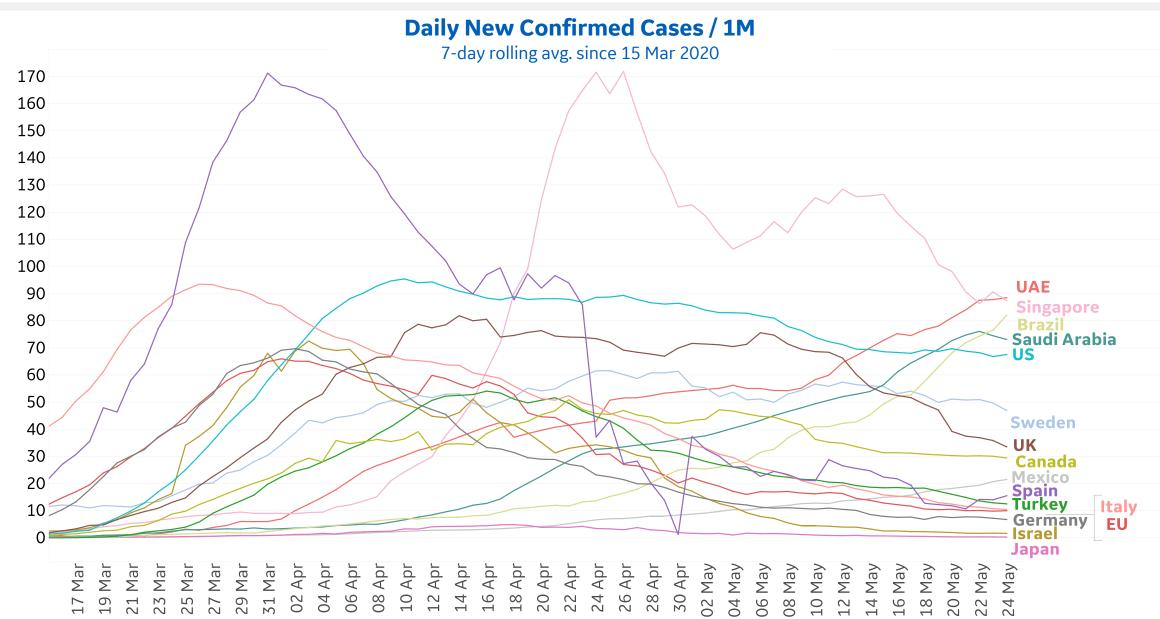
1 - 25		Today			Total since 22 Jan		
	Active Cases	Confirmed	Deaths	Recovered	Total Confirmed	Total Deaths	Total Recovered
US	1,178,790	20,634	633	5,497	1,643,246	97,720	366,736
EU	353,345	3,811	402	13,578	1,127,206	125,541	648,320
Russia	227,641	8,599	153	5,363	344,481	3,541	113,299
UK	222,890	2,412	118	2	260,916	36,875	1,151
Brazil	190,634	15,813	653	7,324	363,211	22,666	149,911
France	89,604	673	152	747	182,709	28,370	64,735
Peru	66,708	4,205	83	1,880	119,959	3,456	49,795
Italy	56,594	531	50	1,639	229,858	32,785	140,479
Spain	56,644	482	74	0	235,772	28,752	150,376
Netherlands	39,422	172	11	0	45,437	5,841	174
Chile	40,236	3,709	45	1,602	69,102	718	28,148
Canada	35,574	955	68	680	86,106	6,534	43,998
Qatar	34,521	1,501	2	657	43,714	23	9,170
Turkey	33,793	1,141	32	1,092	156,827	4,340	118,694
Belgium	32,540	282	43	117	57,092	9,280	15,272
Ecuador	30,088	498	12	3	36,756	3,108	3,560
Saudi Arabia	28,650	2,399	11	2,284	72,560	390	43,520
Sweden	24,490	271	6	0	33,459	3,998	4,971
Iran	22,483	2,180	58	1,729	135,701	7,417	105,801
Belarus	21,844	954	5	627	36,198	199	14,155
Singapore	16,717	548	0	994	31,616	23	14,876
Colombia	15,432	998	22	298	21,175	727	5,016
Kuwait	15,029	838	8	370	21,302	156	6,117
UAE	14,184	781	1	561	29,485	245	15,056
Ukraine	13,261	406	12	179	20,986	617	7,108

26 - 50	Today Total since 22			22 Jan			
	Active Cases	Confirmed	Deaths	Recovered	Total Confirmed	Total Deaths	Total Recovered
Portugal	11,758	152	14	9,844	30,623	1,316	17,549
Poland	11,136	395	3	217	21,326	996	9,194
Afghanistan	9,289	584	2	35	10,582	218	1,075
Dom. Rep.	6,210	379	0	279	14,801	458	8,133
Oman	5,800	513	1	85	7,770	37	1,933
Romania	5,486	213	9	212	18,070	1,185	11,399
Bolivia	5,384	348	10	20	6,263	250	629
Serbia	5,064	67	0	158	11,159	238	5,857
Bahrain	4,537	336	1	122	9,138	14	4,587
Panama	4,341	349	7	0	10,926	306	6,279
Kazakhstan	4,144	612	0	138	8,531	35	4,352
Armenia	3,516	359	4	128	6,661	81	3,064
Honduras	3,302	473	13	29	3,950	180	468
Moldova	3,130	99	8	261	7,093	250	3,713
Czechia	2,562	65	1	34	8,955	315	6,078
Israel	2,285	5	0	63	16,717	279	14,153
Ireland	1,971	57	4	0	24,639	1,608	21,060
Finland	1,472	11	1	0	6,579	307	4,800
Gabon	1,463	0	0	0	1,934	12	459
Bulgaria	1,457	19	4	32	2,427	130	840
Guinea-Bissau	1,066	0	0	0	1,114	6	42
Eq. Guinea	784	0	0	0	960	11	165
North Macedo	443	37	0	11	1,978	113	1,422
Cyprus	324	8	0	0	935	17	594
Total World	2,893,991	97,251	2,962	56,378	5,407,613	345,059	2,168,563



### **New Confirmed Cases in Select Countries**



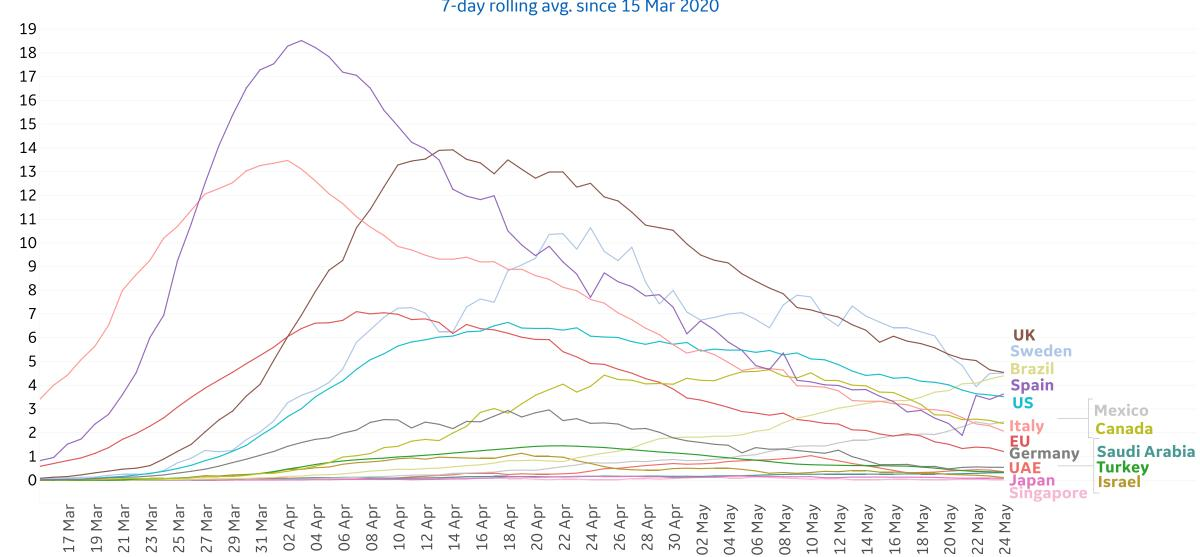




Updated 25 May 2020, 3:30 GMT

### **Daily New Deaths / 1M**

7-day rolling avg. since 15 Mar 2020

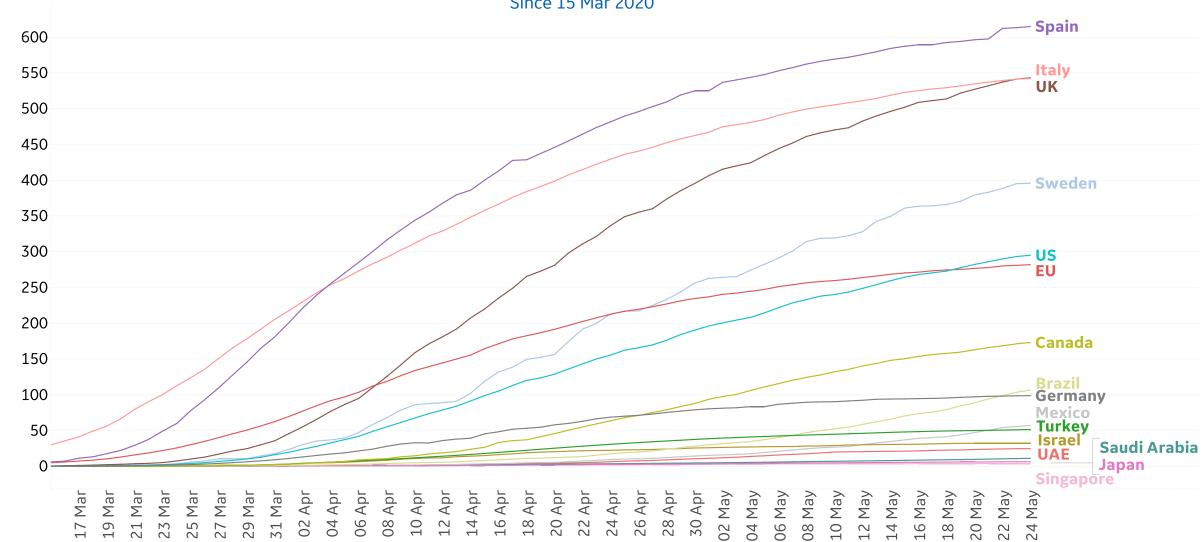




### **Cumulative Deaths in Select Countries**





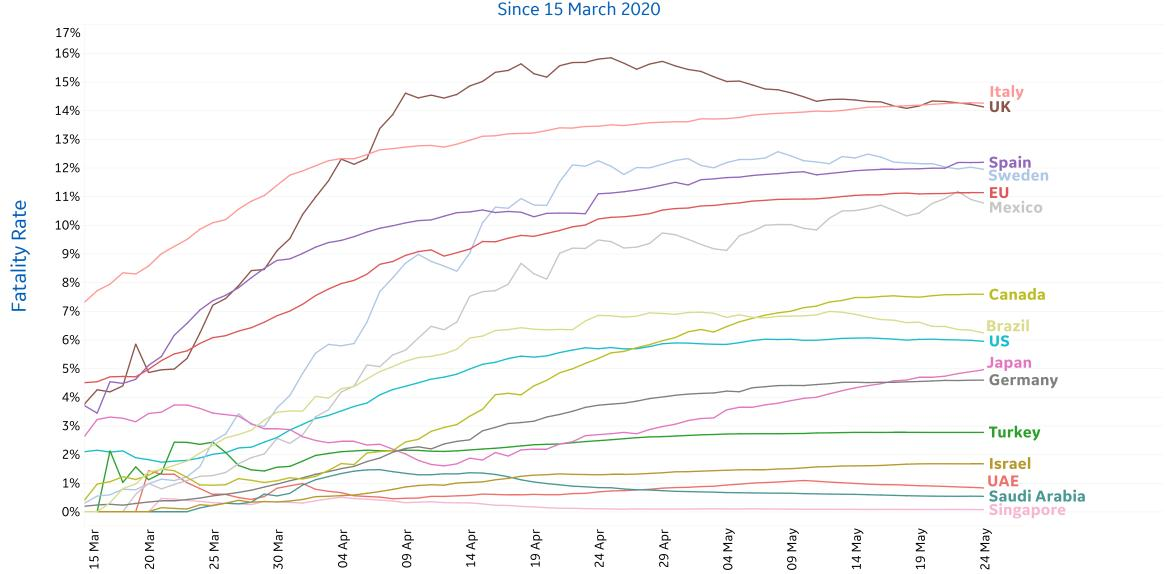




# **Fatality Rate in Select Countries**











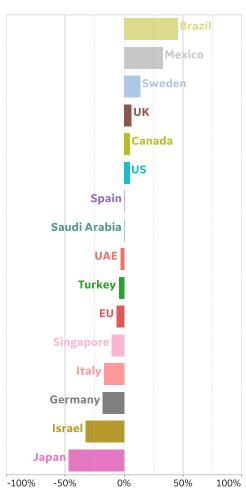
### % Change in Case Volume in Select Countries



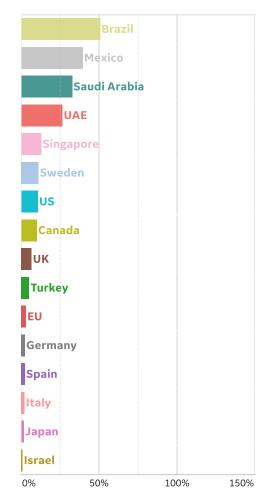
Updated 25 May 2020, 3:30 GMT

#### **Over Previous 7 days**

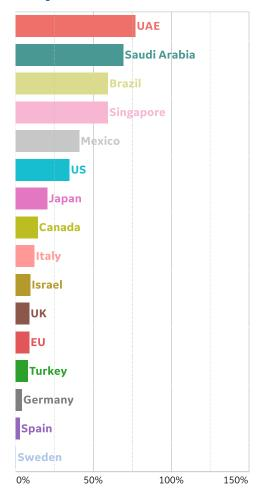
#### **Active Cases**



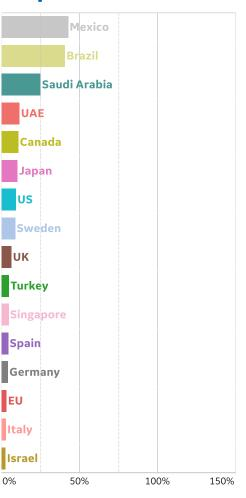
#### **Confirmed Cases**



#### **Reported Recoveries**



#### **Reported Deaths**



**COMMAND CENTERS** 

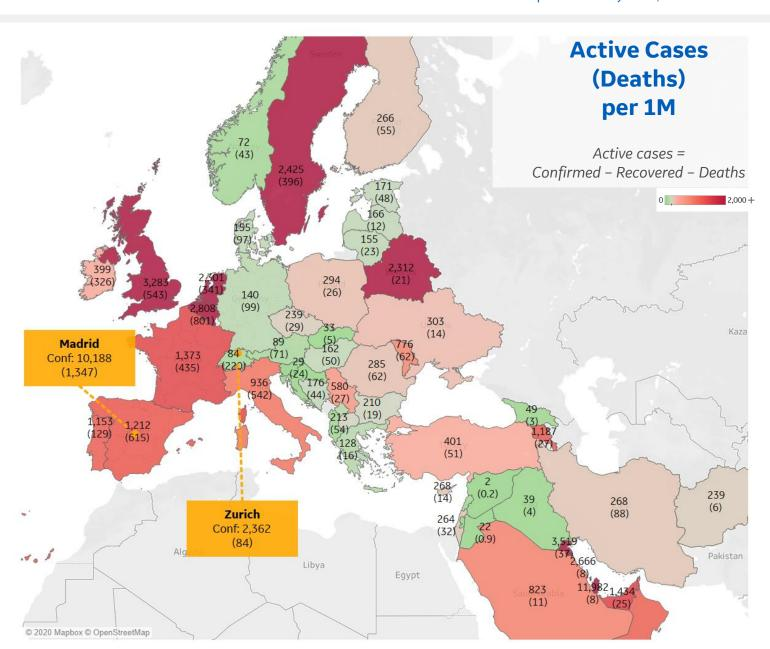
### **Europe & Middle East**

#### **Per 1M in Region**

	Today	Change
Active Cases	828	-0.5%
Confirmed	19 new	+1%
Deaths	1 new	+0%
Recovered	23 new	+2%

Qatar	11,982
Kuwait	3,519
UK	3,283
Belgium	2,808
Bahrain	2,666
Sweden	2,425
Belarus	2,312
Netherlands	2,301
UAE	1,434
France	1,373

<sup>\*</sup> Excludes regions with population < 1M

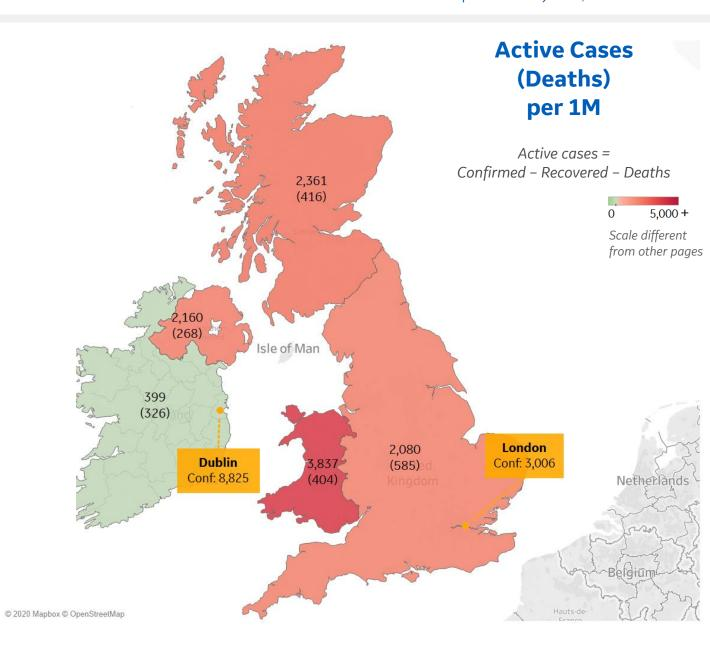


**COMMAND CENTERS** 

#### **Per 1M in Region**

	Today	Change
Active Cases	3,088	+1%
Confirmed	34 new	+1%
Deaths	2 new	+0.3%
Recovered	0 new	+0%

Wales	3,837
Scotland	2,361
Northern Ireland	2,160
England	2,080
Ireland	399



**COMMAND CENTERS** 

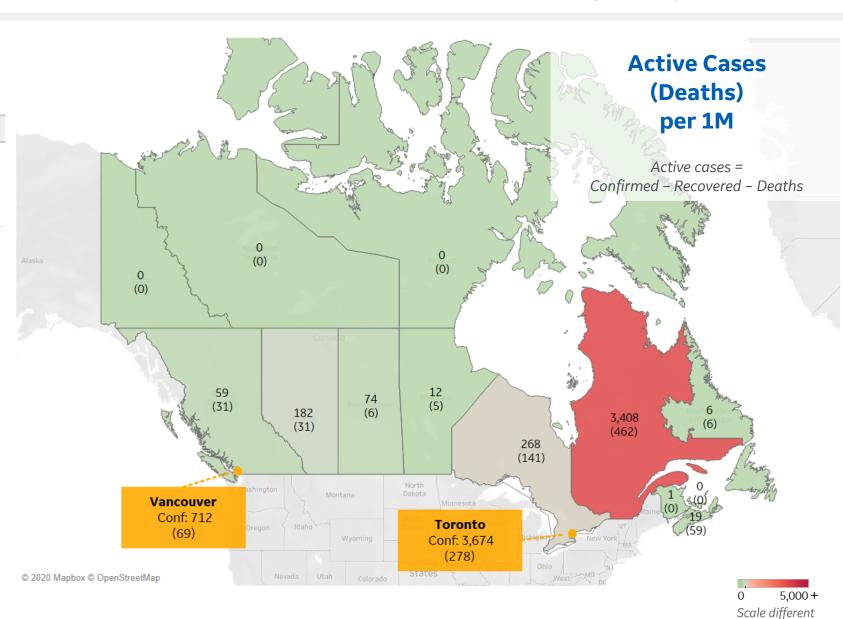
from other pages



### **Per 1M in Region**

	Today	Change
Active Cases	943	+1%
Confirmed	25 new	+1%
Deaths	2 new	+1%
Recovered	18 new	+2%

Quebec	3,408
Ontario	268
Alberta	182
Saskatchewan	74
British Columbia	59
Nova Scotia	19
Manitoba	12
Newfoundland an	6
New Brunswick	1

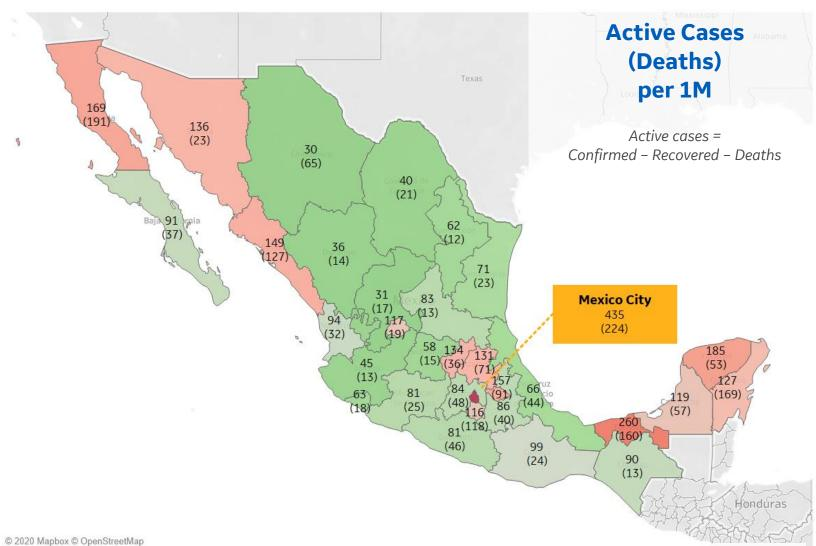




### **Per 1M in Region**

	Today	Change
Active Cases	110	+0%
Confirmed	21 new	+4%
Deaths	2 new	+3%
Recovered	19 new	+6%

Distrito Federal	435
Tabasco	260
Yucatan	185
Baja California	169
Tlaxcala	157
Sinaloa	149
Sonora	136
Queretaro	134
Hidalgo	131
Quintana Roo	127

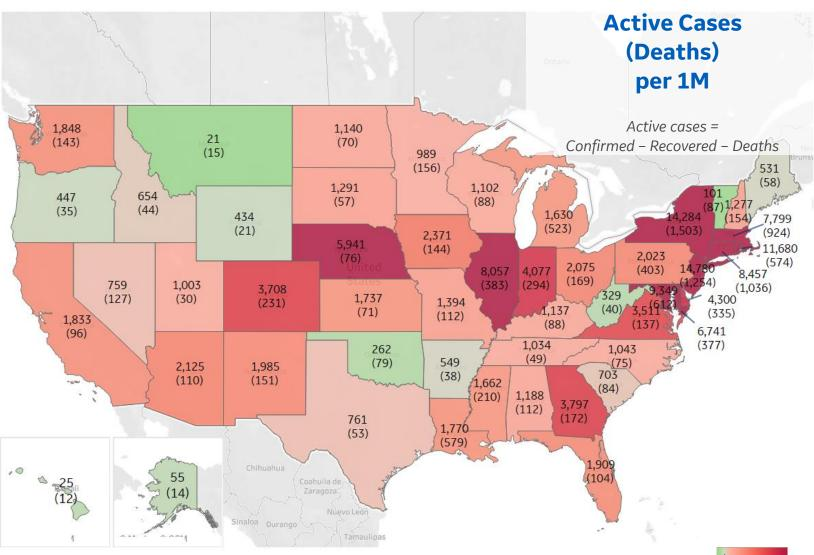




#### **Per 1M in Region**

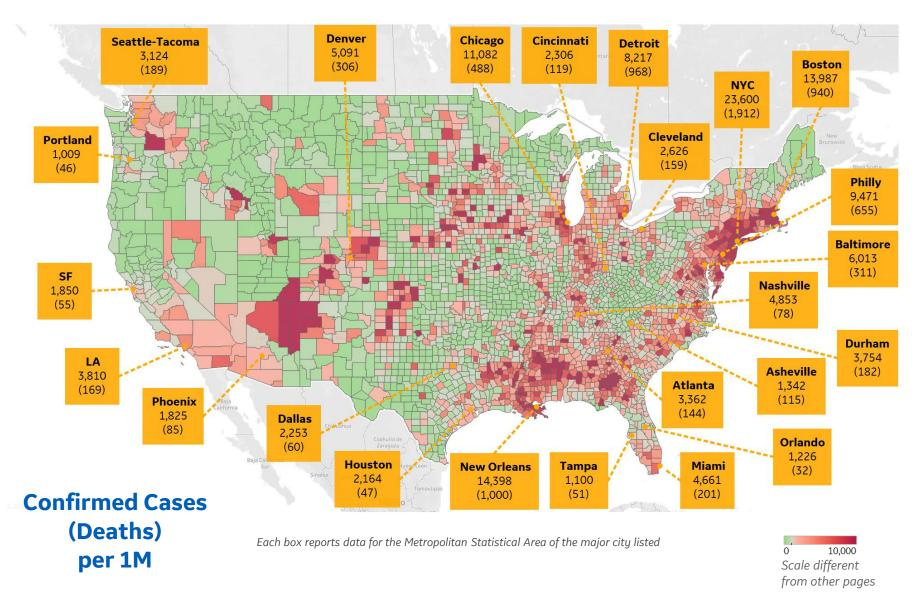
	Today	Change
Active Cases	3,561	+1%
Confirmed	62 new	+1%
Deaths	2 new	+1%
Recovered	17 new	+2%

New Jersey	14,780
New York	14,284
Rhode Island	11,680
DC	9,349
Connecticut	8,457
Illinois	8,057
Massachusetts	7,799
Maryland	6,741
Nebraska	5,941
Delaware	4,300





Updated 25 May 2020, 3:30 GMT



#### **Top 10 Northeast Counties**

Total Confirmed Cases / 1M

Rockland County, NY	39,091
Westchester County, NY	33,300
Passaic County, NJ	30,267
Nassau County, NY	28,830
Hudson County, NJ	27,278
Union County, NJ	26,525
Orange County, NY	25,789
Suffolk County, NY	25,762
New York City*	23,056
Essex County, NJ	20,616

#### **Top 10 Other US Counties**

Total Confirmed Cases / 1M

Orleans Parish, LA	17,508
Jefferson Parish, LA	16,239
Prince George's County, MD	12,748
Cook County, IL	12,213
Wayne County, MI	10,904
District of Columbia, DC	10,247
Lake County, IL	9,385
Yakima County, WA	9,149
Marion County, IN	8,635
Kane County, IL	8,424

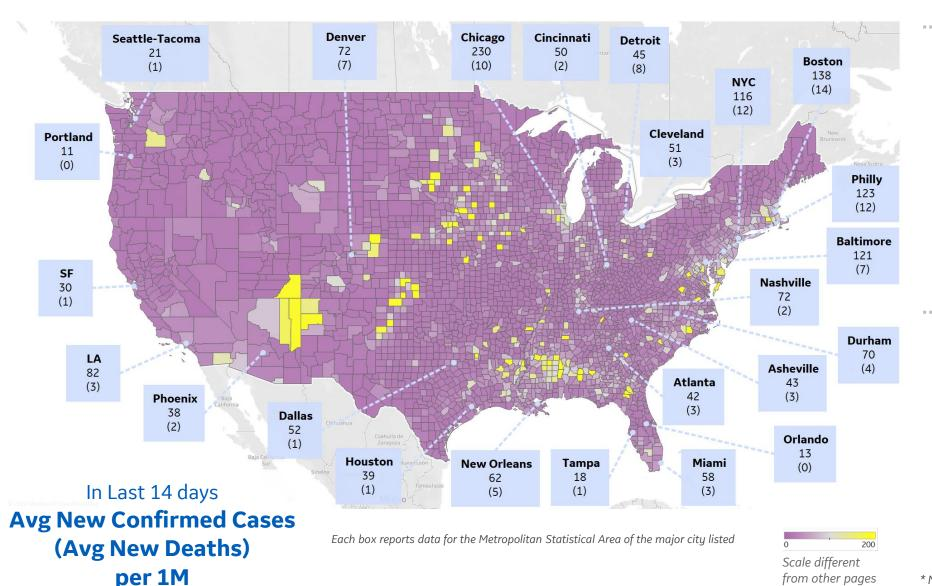
**Note:** Includes counties ≥ 250K population

<sup>\*</sup> New York City counties aggregated into one reporting area





Updated 25 May 2020, 3:30 GMT



#### **Top 10 Northeast Counties**

Avg New Confirmed Cases / 1M

700
388
231
213
210
194
190
190
163
163
161

#### **Top 10 Other US Counties**

Avg New Confirmed Cases / 1M

Kane County, IL	354
Prince George's County, MD	316
Yakima County, WA	294
Cook County, IL	268
Prince William County, VA	262
Winnebago County, IL	255
Lake County, IL	243
Polk County, IA	215
Montgomery County, MD	215
Douglas County, NE	193

**Note:** Includes counties ≥ 250K population

<sup>\*</sup> New York City counties aggregated into one reporting area

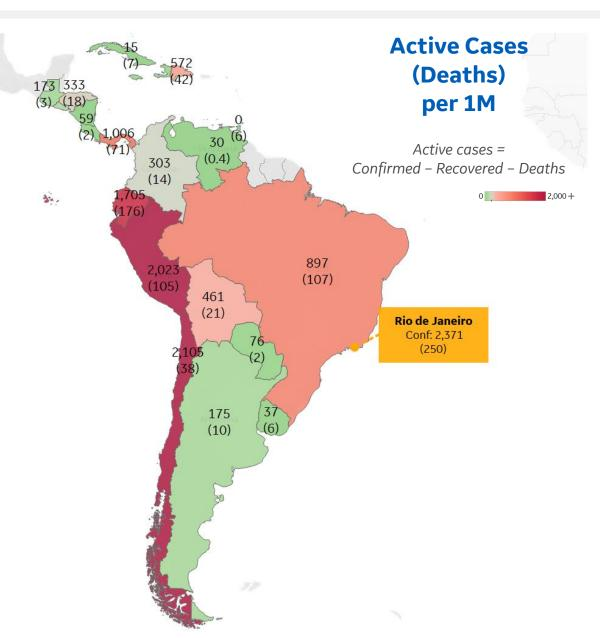


#### **Per 1M in Region**

	Today	Change
Active Cases	726	+4%
Confirmed	54 new	+4%
Deaths	2 new	+3%
Recovered	22 new	+5%

Chile	2,105
Peru	2,023
Ecuador	1,705
Panama	1,006
Brazil	897
Dom. Rep.	572
Bolivia	461
Honduras	333
Colombia	303
El Salvador	192

<sup>\*</sup> Excludes regions with population < 1M



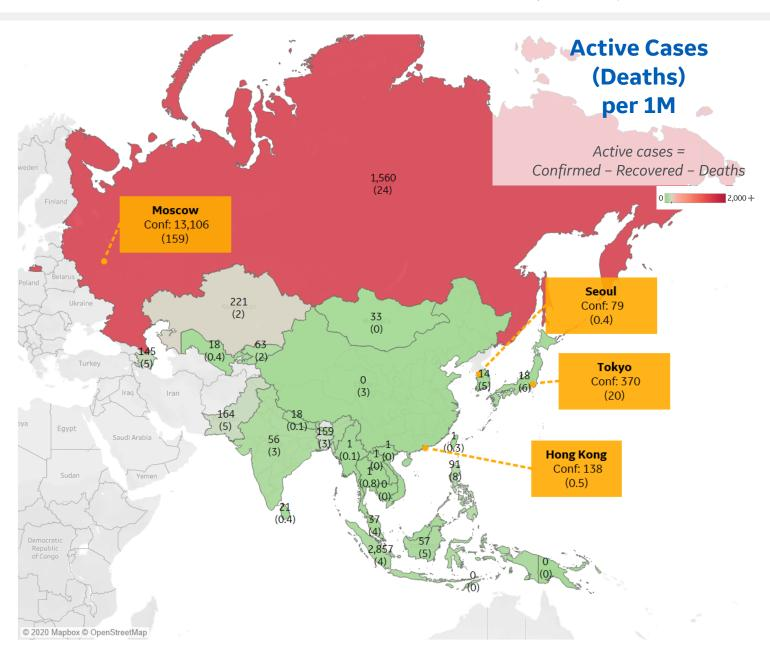
**COMMAND CENTERS** 

#### **Per 1M in Region**

	Today	Change
Active Cases	97	+2%
Confirmed	5 new	+3%
Deaths	0.1 new	+2%
Recovered	3 new	+4%

Singapore	2,857
Russia	1,560
Kazakhstan	221
Pakistan	164
Bangladesh	159
Azerbaijan	145
Philippines	91
Kyrgyzstan	63
Indonesia	57
India	56

<sup>\*</sup> Excludes regions with population < 1M



COMMAND CENTERS

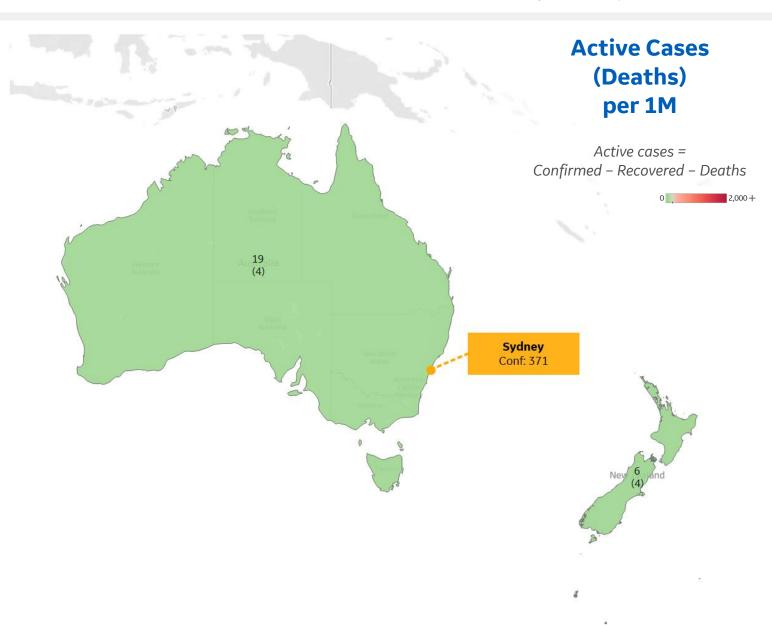


#### Per 1M in Region

	Today	Change
Active Cases	16	-4%
Confirmed	0 new	+0%
Deaths	0 new	+0%
Recovered	0 new	+0%

Australia	19
New Zealand	6

<sup>\*</sup> Excludes regions with population < 1M

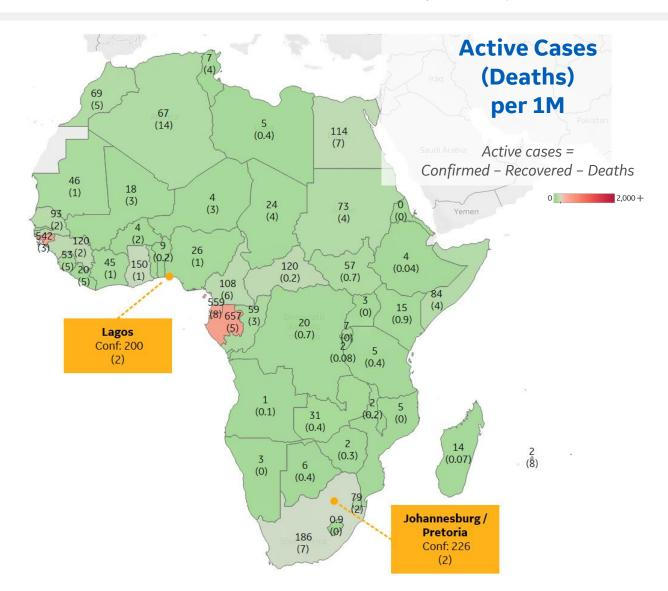


#### **Per 1M in Region**

	Today	Change
Active Cases	47	+3%
Confirmed	3 new	+4%
Deaths	0.1 new	+3%
Recovered	2 new	+6%

Gabon	657
Eq. Guinea	559
Guinea-Bissau	542
South Africa	186
Ghana	150
Guinea	120
Central African R	120
Egypt	114
Cameroon	108
Senegal	93

<sup>\*</sup> Excludes regions with population < 1M





\*\* Per 1M = Per 1 Million Population unless otherwise noted

**Johns Hopkins Coronavirus Resource Center:** 

https://coronavirus.jhu.edu/map.html

**Worldometer Coronavirus Reporting:** 

https://www.worldometers.info/coronavirus/

**Public Health England:** 

https://www.gov.uk/government/publications/covid-19-track-coronavirus-cases

US Department of Homeland Security, Homeland Infrastructure Foundation-Level Data:

https://hifld-geoplatform.opendata.arcgis.com/datasets/hospitals

City of New York, NYC Health:

https://www1.nyc.gov/site/doh/covid/covid-19-data.page

**Chicago Coronavirus Latest Data:** 

https://www.chicago.gov/city/en/sites/covid-19/home/latest-data.html

**National Health Commission of the PRC:** 

http://www.nhc.gov.cn/xcs/vatb/202003/bf66696029ba420098164607240074f8.shtml

**Korean Centers for Disease Control and Prevention:** 

http://www.cdc.go.kr/cdc\_eng/

CDC, Severe Outcomes Among Patients with Coronavirus Disease 2019 (COVID-19):

https://www.cdc.gov/mmwr/volumes/69/wr/mm6912e2.htm

**COVID-19 Information for Switzerland:** 

https://www.corona-data.ch/

**WHO Europe, Surveillance Report:** 

http://www.euro.who.int/en/health-topics/health-emergencies/coronavirus-covid-19/weekly-surveillance-report

WHO Europe, Principles for Transition:

http://www.euro.who.int/en/media-centre/sections/statements/2020/statement-transition-to-a-new-normal-during-

the-covid-19-pandemic-must-be-guided-by-public-health-principles

**UK Office for National Statistics** 

 $\underline{https://www.ons.gov.uk/people population and community/births deaths and marriages/deaths/bulletins/deaths registered with the registered and the registered and$ eeklyinenglandandwalesprovisional/weekending24april2020

Public Health Authority of Sweden:

https://www.folkhalsomyndigheten.se/smittskydd-beredskap/utbrott/aktuella-utbrott/covid-19/bekraftade-fall-i-sverige

National Public Health Agency of France:

https://www.santepubliquefrance.fr/regions/ile-de-france/documents/bulletin-regional/2020/covid-19-pointepidemiologique-en-ile-de-france-du-23-avril-2020

Italian Department of Civil Protection, COVID Monitoring:

http://opendatadpc.maps.arcgis.com/apps/opsdashboard/index.html#/b0c68bce2cce478eaac82fe38d4138b1

The COVID Tracking Project:

https://covidtracking.com/data/

**CIA World Factbook:** 

https://www.cia.gov/library/publications/resources/the-world-factbook/

**Italian Ministry of Health:** 

http://www.salute.gov.it/portale/nuovocoronavirus/dettaglioContenutiNuovoCoronavirus,jsp?lingua=italiano&id=5351&area=nu ovoCoronavirus&menu=vuoto

**New South Wales Government:** 

https://www.health.nsw.gov.au/Infectious/diseases/Pages/covid-19-latest.aspx

Provincial Health Services Authority of Canada. BC Center for Disease Control:

http://www.bccdc.ca/about/news-stories/stories/2020/information-on-novel-coronavirus

Coronavirus Cases in Japan by Prefecture, Nippon Communications Foundation:

https://www.nippon.com/en/japan-data/h00657/coronavirus-cases-in-japan-by-prefecture.html

**Coordination Center for Health Emergencies, Spain:** 

https://www.mscbs.gob.es/profesionales/saludPublica/ccayes/alertasActual/nCov-China/documentos/Actualizacion\_78\_COVID-19.pdf

**CDC**, National Vital Statistics Reports:

https://www.cdc.gov/nchs/data/nvsr/nvsr68/nvsr68\_06-508.pdf

Secretary of Health, Mexico:

https://www.gob.mx/salud/en

**Deaths by Age Group:** 

https://dc-covid.site.ined.fr/fr/donnees/

First case:

https://g1.globo.com/sp/sao-paulo/noticia/2020/02/25/ministerio-da-saude-investiga-possivel-paciente-com-coronavirus-em-spcaso-foi-para-contraprova.ghtml

7 day isolation:

https://g1.globo.com/bemestar/coronavirus/noticia/2020/03/13/ministerio-da-saude-divulga-orientacoes-para-estados-sobrecoronavirus.ghtml

First death:

https://www1.folha.uol.com.br/colunas/monicabergamo/2020/03/sao-paulo-registra-primeira-morte-por-coronavirus.shtml Financial help:

https://g1.globo.com/economia/noticia/2020/04/09/6-milhoes-comecam-a-receber-auxilio-emergencial-de-r-600-nestaquinta.ghtml

Minister of health fired:

https://g1.globo.com/politica/noticia/2020/04/16/mandetta-anuncia-em-rede-social-que-foi-demitido-do-ministerio-dasaude.ghtml

Deaths doubled:

https://g1.globo.com/bemestar/coronavirus/noticia/2020/05/09/brasil-tem-10627-mortes-por-coronavirus-diz-ministerio.ghtml

**Mexico COVID events:** 

Travel restrictions:

https://apnews.com/9e5bb61c8bb22aba3fe0557aa82f592e

School closures:

https://www.eluniversal.com.mx/english/covid-19-mexico-close-schools-month-over-coronavirus-concerns

National emergency:

https://www.gob.mx/salud/prensa/consejo-de-salubridad-general-declara-emergencia-sanitaria-nacional-a-epidemia-porcoronavirus-covid-19-239301

Re-opening:

https://apnews.com/1b85c48028b7b95ecb8c706bb5a29d04